



11/10/2024 LAS VEGAS YETIS DEFENSIVE PENALTY CORNER SCOUTING REPORT (Games 1-20)



CORNER ANALYSIS

PLAYERS ANALYSIS

Goalkeepers

Post players

Flies

Trails

-

-

-


-

- General overview
- Straight corners faced
- Deflection corners faced
- Passing corners faced
- Dribble corners faced
- Corner type comparison
- 3-1 defense
- 3-1L defense
- 2-2 defense
- 4-0 defense
- LS2-2 defense
- Heat map
- Season corner saving evolution

TAKEAWAYS & SUGGESTIONS

PLAY BY PLAY

- 3-1 defense
- 3-1L defense
- 2-2 defense
- 4-0 defense
- LS2-2 defense

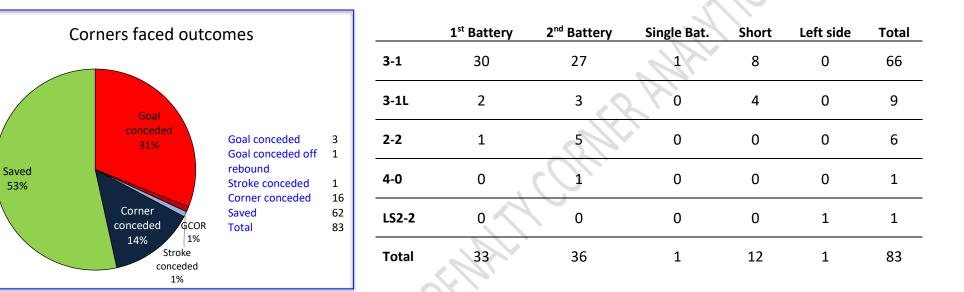




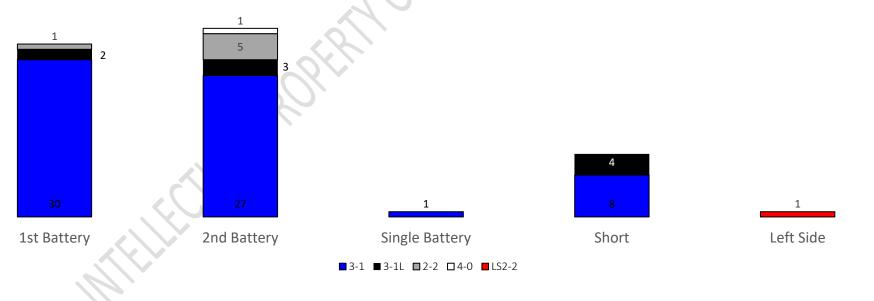
DEFENSIVE PENALTY CORNER SCOUTING REPORT

CORNER ANALYSIS SER STORES





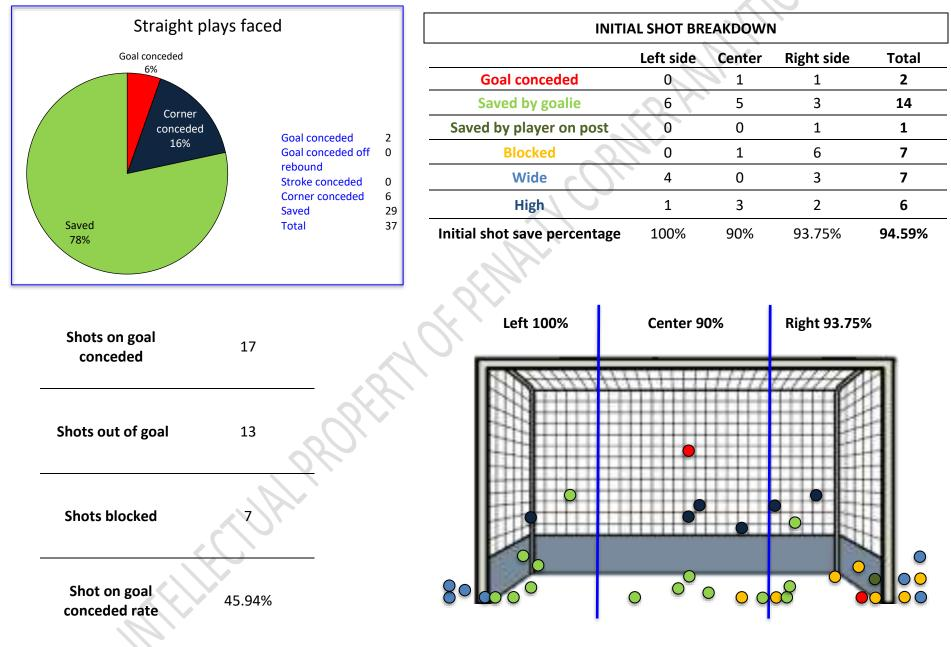
Defense selection by battery





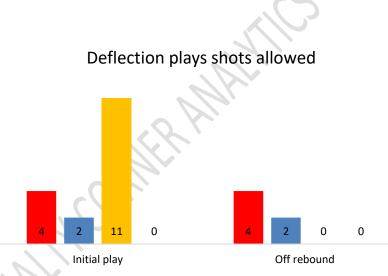
STRAIGHT CORNERS FACED

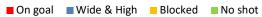


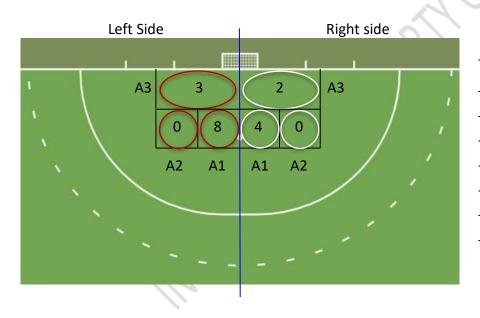






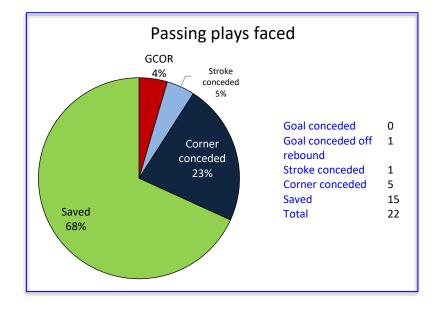






	Left s	ide deflec	tion	Right	side defle	ection
Areas	Area 1	Area 2	Area 3	Area 1	Area 2	Area 3
Conceded	1	0	0	0	0	0
Conceded off rebound	0	0	0	0	0	0
Stroke conceded	0	0	0	0	0	0
Corner conceded	1	0	2	0	0	1
Saved	6	0	1	4	0	1
No goal percentage	87.50%	-%	100%	100%	-%	100%
Total		90.90%			100%	





Passing plays shots allowed

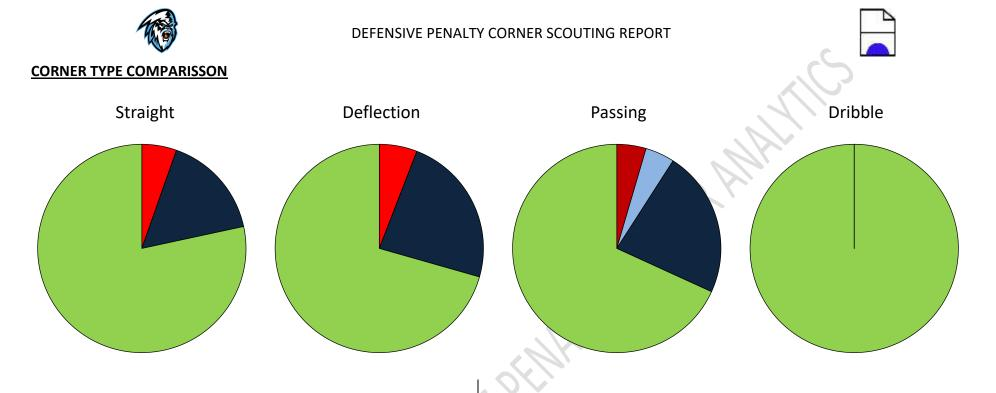


	Left Sid	e			Right sid	e
	1			1	I.	
1 A3		3		0		A3
A2		3	•	0		A2 ,
× ,	A1	8		8	A1	1
	```			*	^	

	Lef	t side pas	sing	Righ	t side pass	sing
Areas	Area 1	Area 2	Area 3	Area 1	Area 2	Area 3
Conceded	0	0	0	0	0	0
Conceded off rebound	0	0	0	1	0	0
Stroke conceded	1	0	0	0	0	0
Corner conceded	1	0	2	2	0	0
Saved	6	3	1	5	0	0
No goal percentage	100%	100%	100%	87.50%	-%	-%
Total		100%			87.50%	







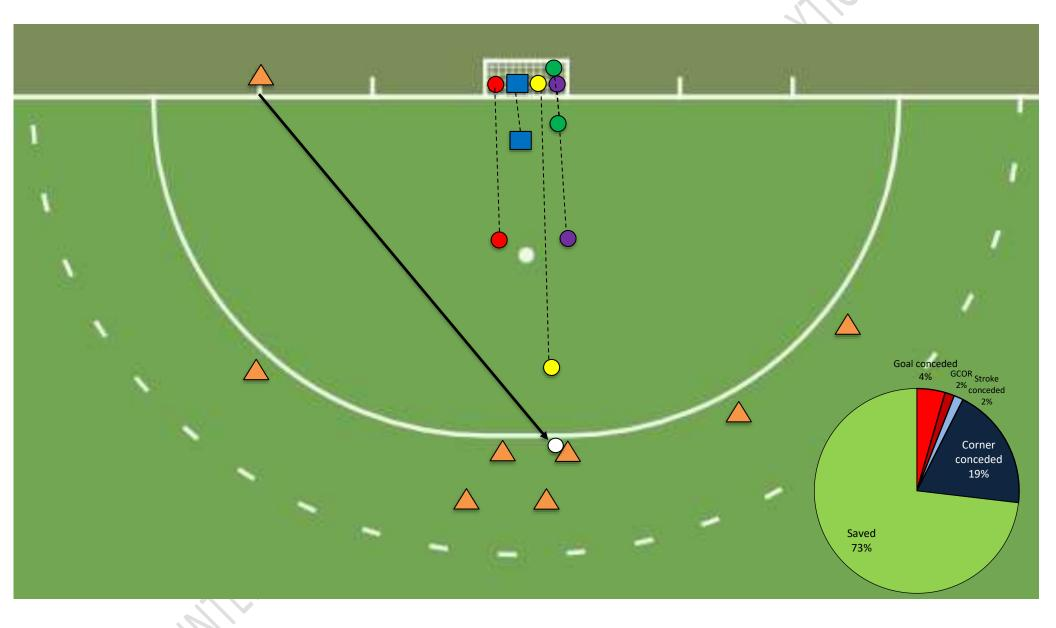
		Save	rate	6		Shots	allowed			
	Straight	Deflection	Passing	Dribble	Straight	Deflection	Passing	Dribble		
Conceded	2	1	0	0	17	4	11	2	On goal	
Conceded off rebound	0	0	1	0	13	2	6	0	Wide & High	
Stroke conceded	0	0	1	0	7	11	3	1	Blocked	Initial play
Corner conceded	6	4	5	0	0	0	2	0	No shot	
Saved	29	12	15	3	2(1)	6(4)	5(5)	0(0)	Off rebo	ound
		~01			18	8	16	2	Shots on	goal
No goal corner		95.1	8%*		0.48	0.47	0.72	0.66	Shots on goa	l per play
percentage					0.11	0.12	0.06	0	Goals per sho	ot on goal

* 4 were broken corners that due to a mistake from the inserter or stickstopper could not be classified in any category. These corners still counted on the stat (1 led to corner and 3 were saved).



3-1 DEFENSE







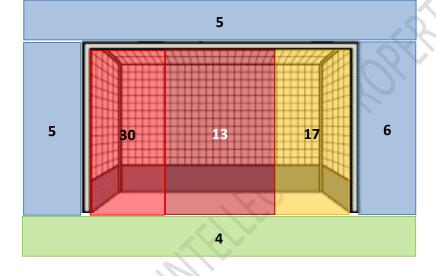


1

### 3-1 defense outcomes



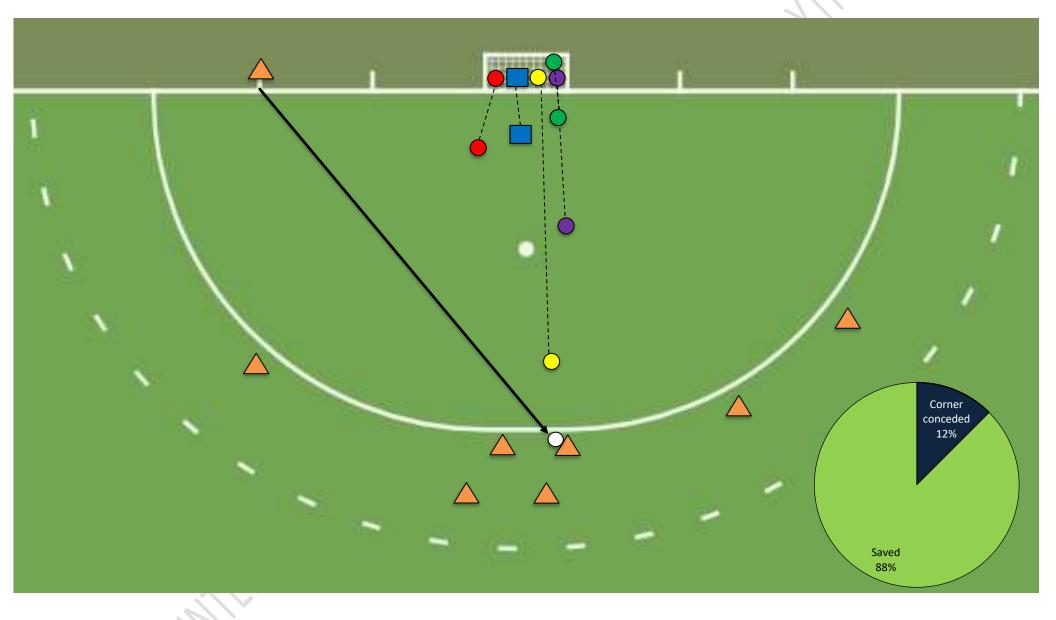
		Non positive outcome			
	Conceded	Conceded off rebound	Lead to stroke	Lead to corner	Saved
Straight	2	0	0	6	23
Deflection	1	0	0	2	11
Passing	0	1	1	4	10
Dribble	0	0	0	0	2
Broken	0	0	0	1	3
Total	3	1	1	13	49



		Initial p			
	On goal	Wide & High	Vide & High Blocked No shot		Off rebound
Straight	14	11	6	0	2
Deflection	4	2	8	0	6
Passing	10	3	2	1	5
Dribble	1	0	1	0	0
Broken	1	0	0	3	0
Total	30	16	17	4	13







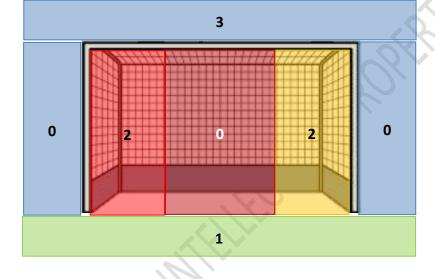


0

### 3-1L defense outcomes



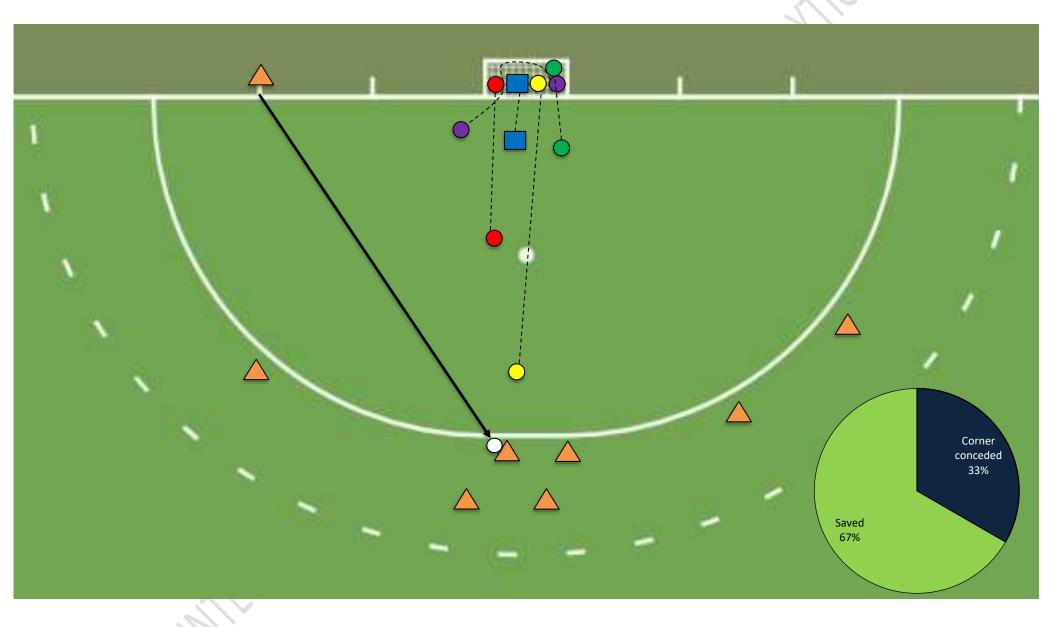
			$\sim$		
		Non positive outcome			
	Conceded	Conceded off rebound	Lead to stroke	Lead to corner	Saved
Straight	0	0	0	0	2
Deflection	0	0	0	1	1
Passing	0	0	0	0	4
Dribble	0	0	0	0	0
Broken	0	0	0	0	0
Total	0	0	0	1	7



		Initial p			
	On goal	Wide & High	Blocked	No shot	Off rebound
Straight	1	1	0	0	0
Deflection	0	0	2	0	0
Passing	1	2	0	1	0
Dribble	0	0	0	0	0
Broken	0	0	0	0	0
Total	2	3	2	1	0





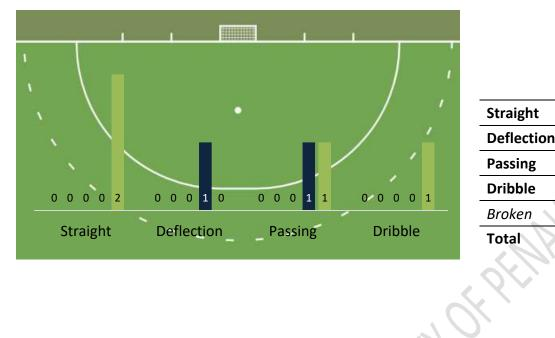




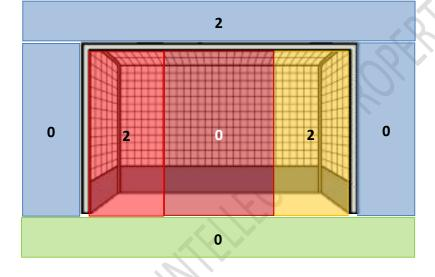


1

### 2-2 defense outcomes



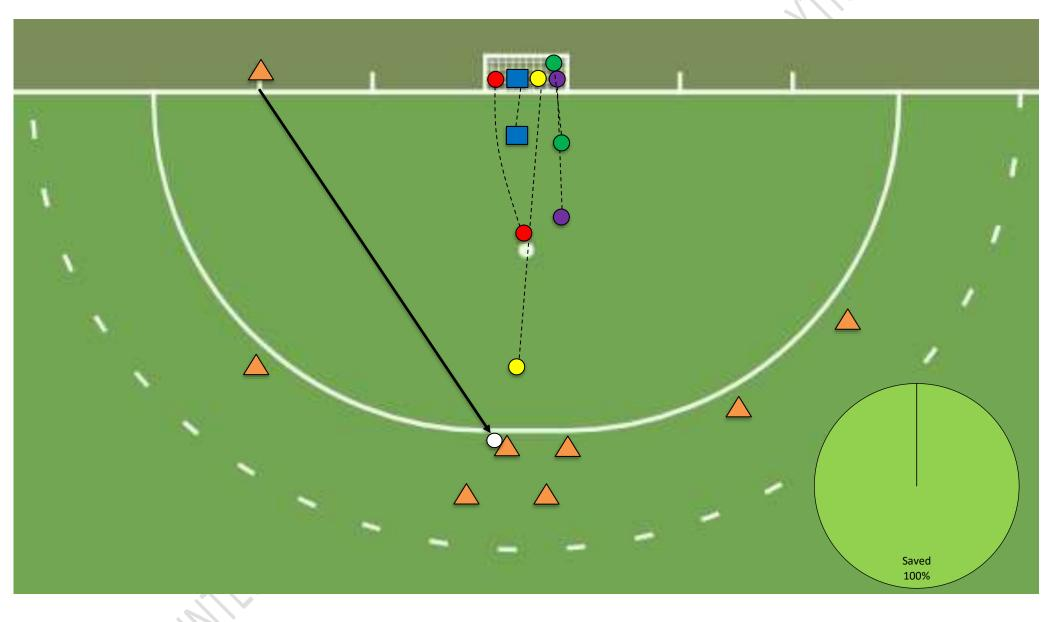
		Non positive outcome			
	Conceded	Conceded off rebound	Lead to stroke	Lead to corner	Saved
Straight	0	0	0	0	2
Deflection	0	0	0	1	0
Passing	0	0	0	1	1
Dribble	0	0	0	0	1
Broken	0	0	0	0	0
Total	0	0	0	2	4



		Initial p			
	On goal	Wide & High	Blocked	No shot	Off rebound
Straight	1	1	0	0	0
Deflection	0	0	1	0	0
Passing	0	1	1	0	0
Dribble	1	0	0	0	0
Broken	0	0	0	0	0
Total	2	2	2	0	0







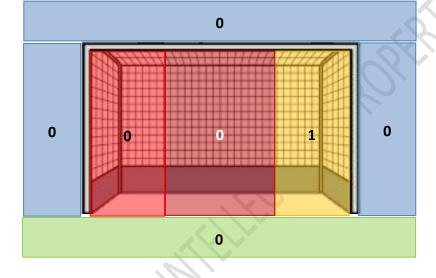


1	
ł	

### 4-0 defense outcomes

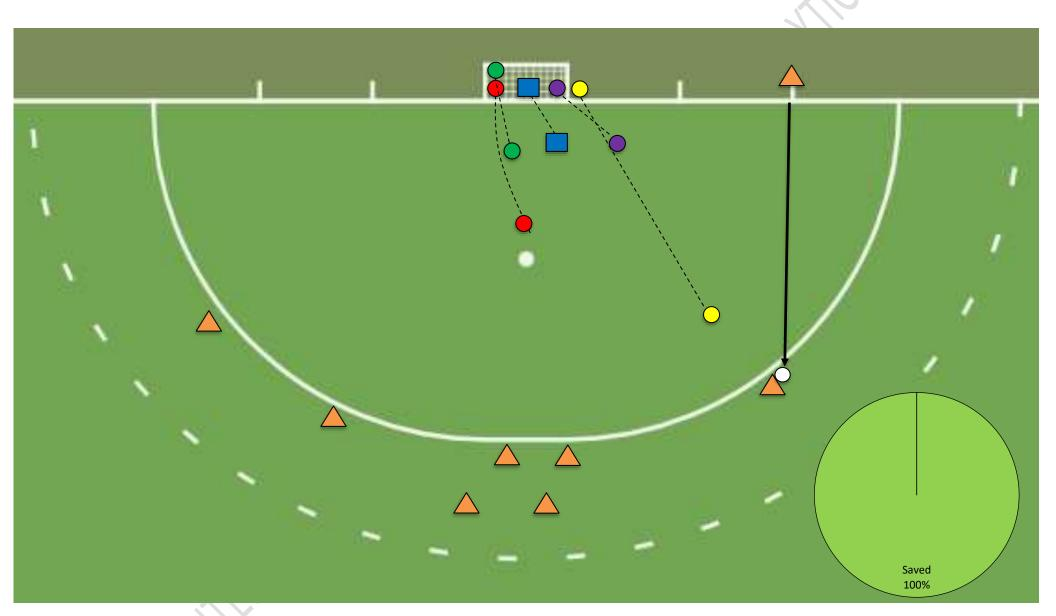


		Non positive outcome			
	Conceded	Conceded off rebound	Lead to stroke	Lead to corner	Saved
Straight	0	0	0	0	1
Deflection	0	0	0	0	0
Passing	0	0	0	0	0
Dribble	0	0	0	0	0
Broken	0	0	0	0	0
Total	0	0	0	0	1



	InitiOn goalWide & HiStraight00Deflection00Passing00		lay		
	On goal	Wide & High	Blocked	No shot	Off rebound
Straight	0	0	1	0	0
Deflection	0	0	0	0	0
Passing	0	0	0	0	0
Dribble	0	0	0	0	0
Broken	0	0	0	0	0
Total	0	0	1	0	0

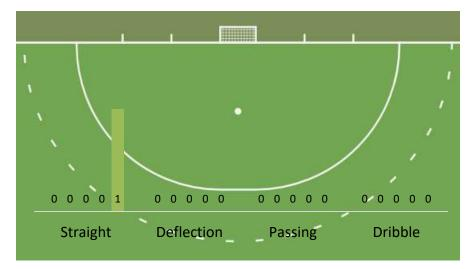




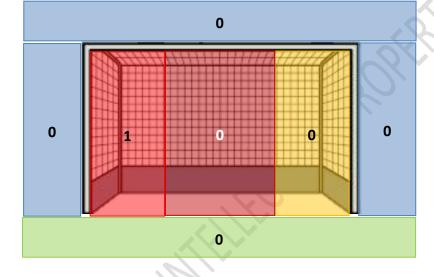


40.000
1000

### LS2-2 defense outcomes



		Non positive outcome			
	Conceded	Conceded off rebound	Lead to stroke	Lead to corner	Saved
Straight	0	0	0	0	1
Deflection	0	0	0	0	0
Passing	0	0	0	0	0
Dribble	0	0	0	0	0
Broken	0	0	0	0	0
Total	0	0	0	0	1

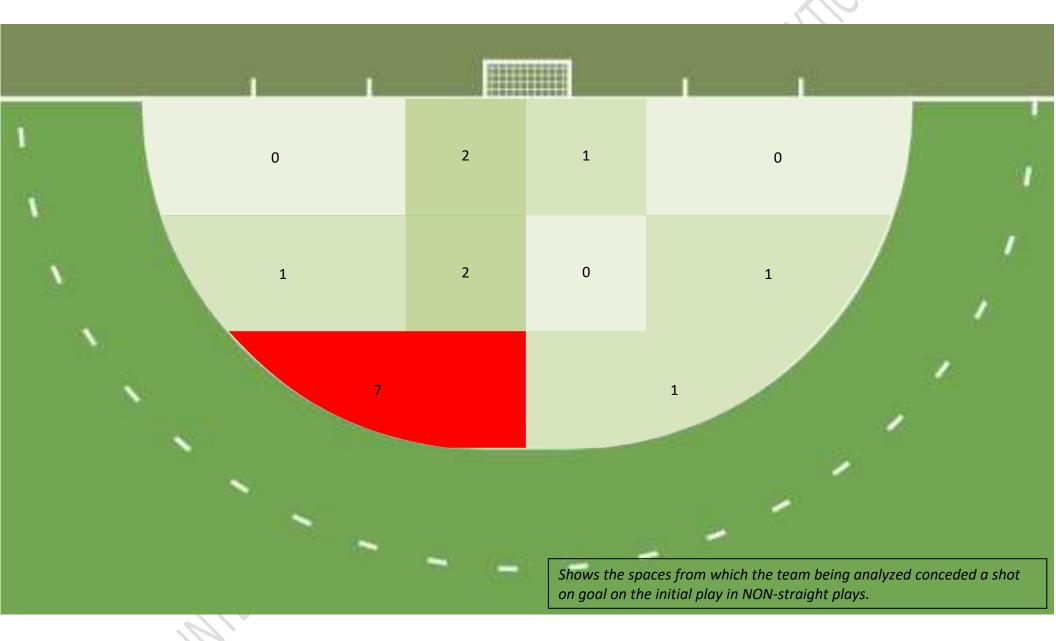


		Initial p	lay		
	On goal	Wide & High	Blocked	No shot	Off rebound
Straight	1	0	0	0	0
Deflection	0	0	0	0	0
Passing	0	0	0	0	0
Dribble	0	0	0	0	0
Broken	0	0	0	0	0
Total	1	0	0	0	0



HEAT MAP







DEFENSIVE PENALTY CORNER SCOUTING REPORT

### Game Corner saving evolution Corner save percentage

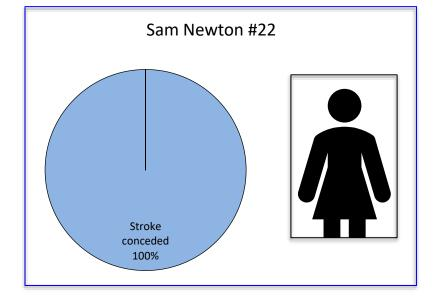


## PLAYERS ANALYSIS ERS. HOPERHOPERHOUT

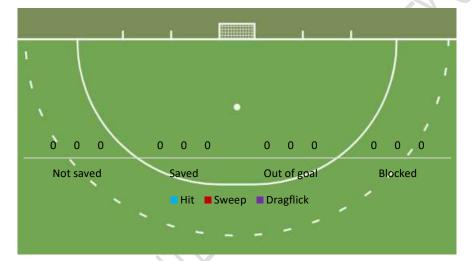




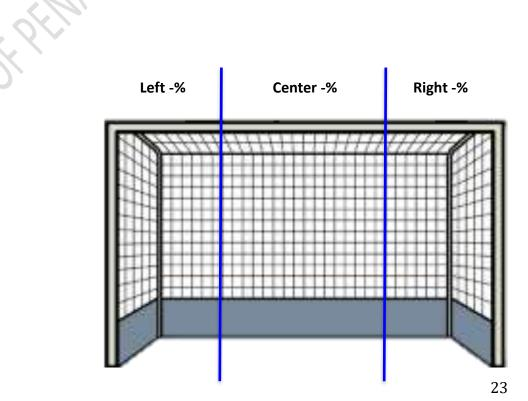
### **GOALKEEPERS: SAM NEWTON**



	Left side	Center	<b>Right side</b>	Total
Conceded	0	0	0	0
Saved	0	0	0	0
Saved by player on post	0	0	0	0
Blocked	0	0	0	0
Wide	0	0	0	0
High	0	0	0	0
GK save percentage	-%	-%	-%	-%

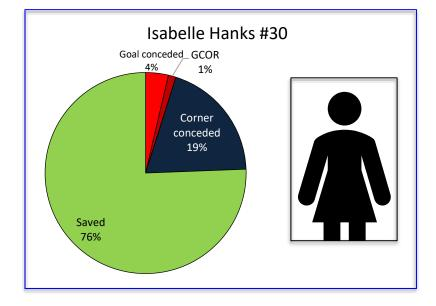


On the save %, only shots on goal were counted (conceded, saved by player on post and saved), with the purpose of accurately measuring the goalie's performance on straight shots.

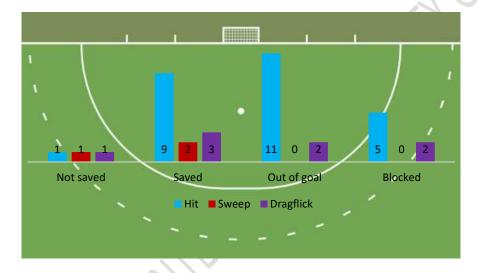


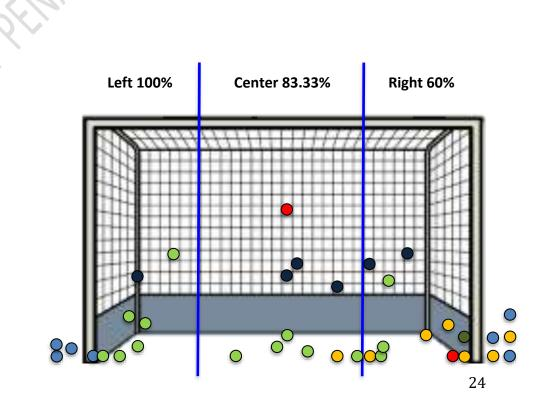


### **ISABELLE HANKS**

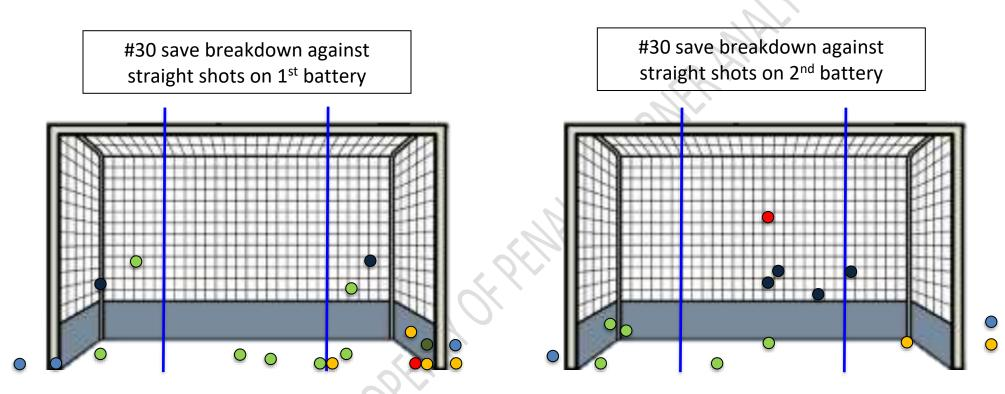


	Left side	Center	<b>Right side</b>	Total
Conceded	0	1	1	2
Saved	6	5	3	14
Saved by player on post	0	0	1	1
Blocked	0	1	6	7
Wide	4	0	3	7
High	1	3	2	6
GK save percentage	100%	83.33%	60%	82.35%



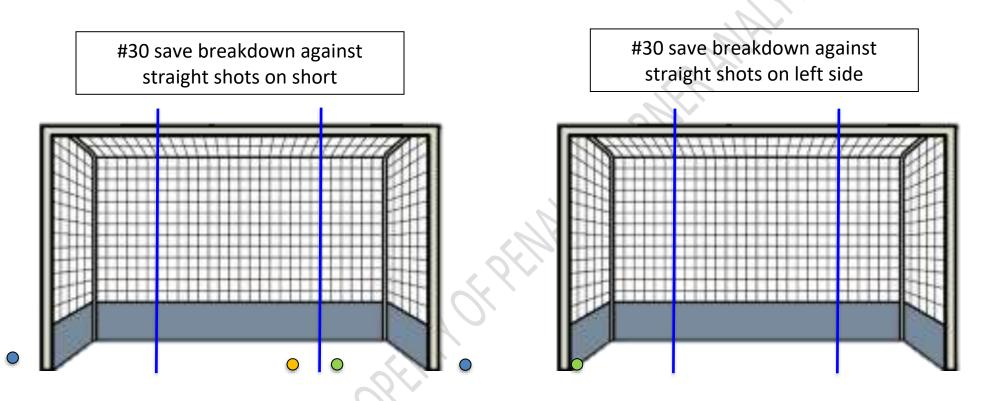






	1 st Battery						
	Left side	Center	<b>Right side</b>	Left side	Center	Right side	Tota
Conceded	0	0	1	0	1	0	2
Saved	2	3	2	3	2	0	12
Saved by player on post	0	0	1	0	0	0	1
Blocked	0	0	4	0	0	2	6
Wide	2	0	1	1	0	1	5
High	1	0	1	0	3	1	6
GK save percentage	100%	100%	50%	100%	66.66%	-%	80%





	Short						
	Left side	Center	<b>Right side</b>	Left side	Center	Right side	Tota
Conceded	0	0	0	0	0	0	0
Saved	0	0	1	1	0	0	2
Saved by player on post	0	0	0	0	0	0	0
Blocked	0	1	0	0	0	0	1
Wide	1	0	1	0	0	0	2
High	0	0	0	0	0	0	0
GK save percentage	-%	-%	100%	100%	-%	-%	100%



c	

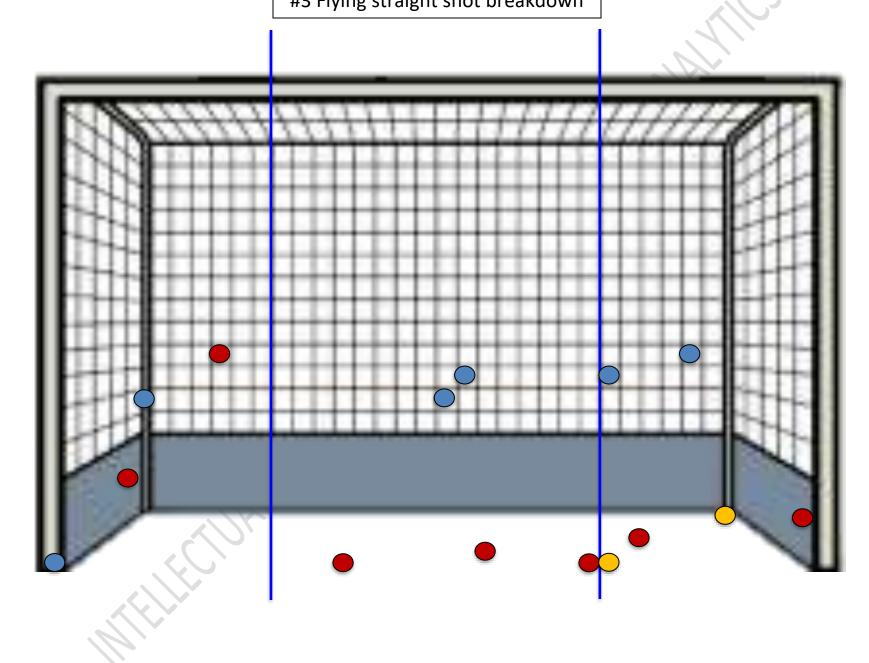
### **FLIES: MARTHA HEMSWORTH**

		Straights		Deflec	tion plays	Passir	ng plays	Dribb	le plays
Marta Hemsworth	Blocked	Passed fly	Wide & High	Blocked	Passed fly	Blocked	Passed fly	Blocked	Passed fly
#3	2	7	7	2	2	0	10	0	1
Strai	ght		Deflection		Passir	ng		Dribble	
Wide & High 44%	Blocked 12% Passed fly 44%	Passed fly 50%		ocked 50%	Passeo fly 100%			Passed fly 100%	
	<u> </u>								27



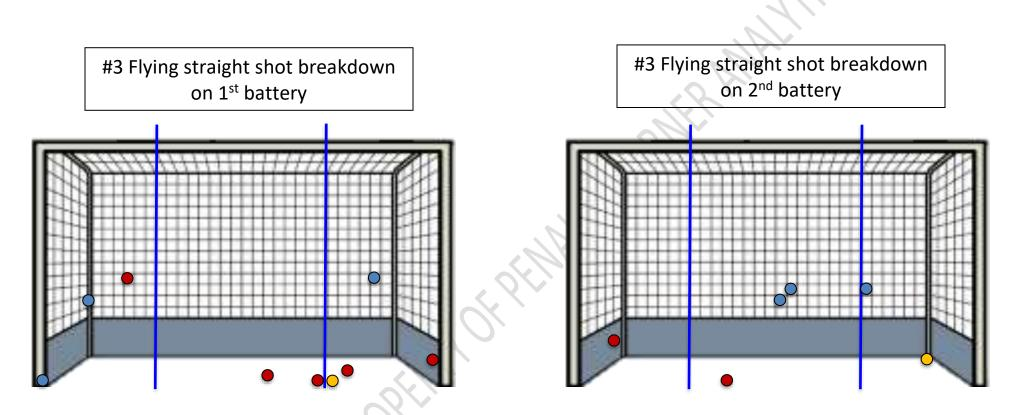
DEFENSIVE PENALTY CORNER SCOUTING REPORT

#3 Flying straight shot breakdown



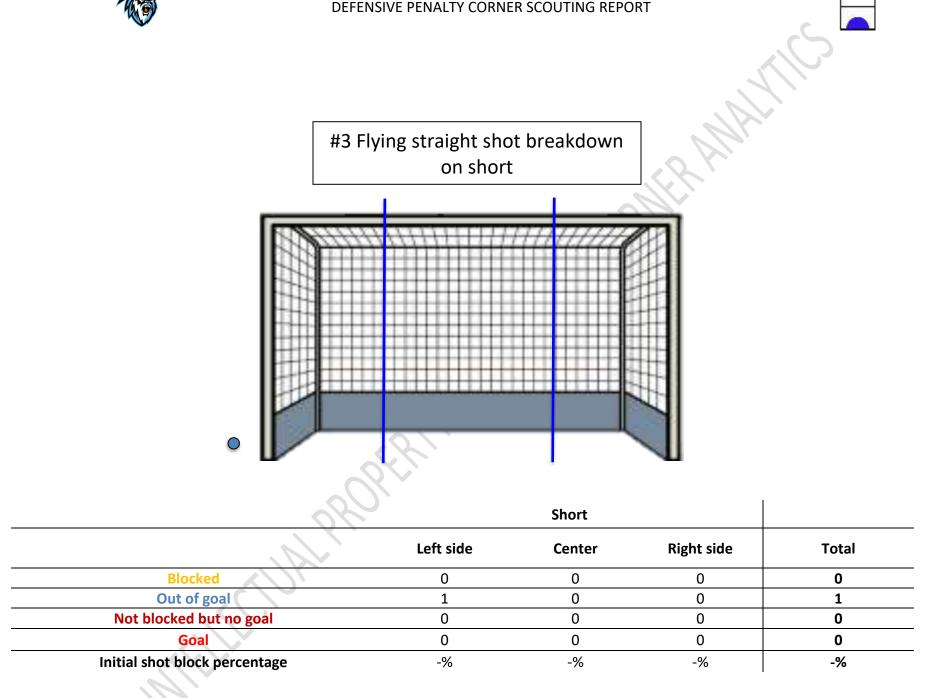
28





1 st Battery			2 nd Battery			
Left side	Center	Right side	Left side	Center	Right side	Total
0	0	1	0	0	1	2
2	0	1	0	2	1	6
1	2	2	1	1	0	7
0	0	0	0	0	0	0
0%	0%	33.33%	0%	0%	100%	22.22%
	Left side 0 2 1 0	Left side Center   0 0   2 0   1 2   0 0	Left side Center Right side   0 0 1   2 0 1   1 2 2   0 0 0	Left side Center Right side Left side   0 0 1 0   2 0 1 0   1 2 2 1   0 0 0 0	Left side Center Right side Left side Center   0 0 1 0 0   2 0 1 0 2   1 2 2 1 1   0 0 0 0 0	Left side Center Right side Left side Center Right side   0 0 1 0 0 1   2 0 1 0 2 1   1 2 2 1 1 0   0 0 0 0 0 0 0







### 

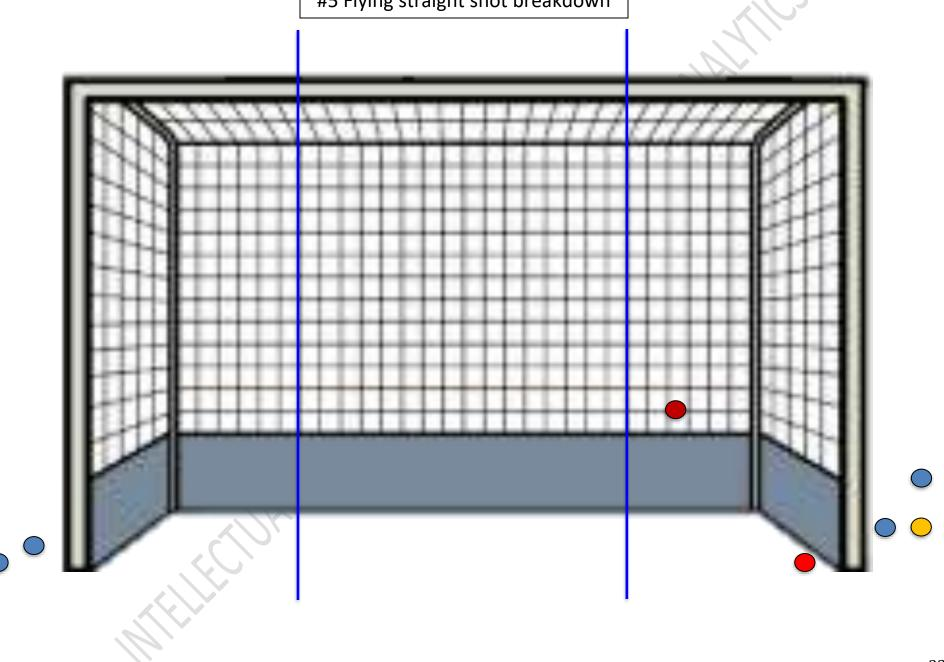
Sabrina Holland	Straights			Deflect	tion plays	Passir	ng plays	Dribble plays		
	Blocked	Passed fly	Wide & High	Blocked	Passed fly	Blocked	Passed fly	Blocked	Passed fly	
#5	1	2	4	0	3	o	1	0	0	
		Straight		Deflectio	n	F	Passing			
	Wide & High 57%	Blocked 14% Pa	ssed Ry 9%	Passed fly 100%			Passed fly 100%			
	ALC)								31	



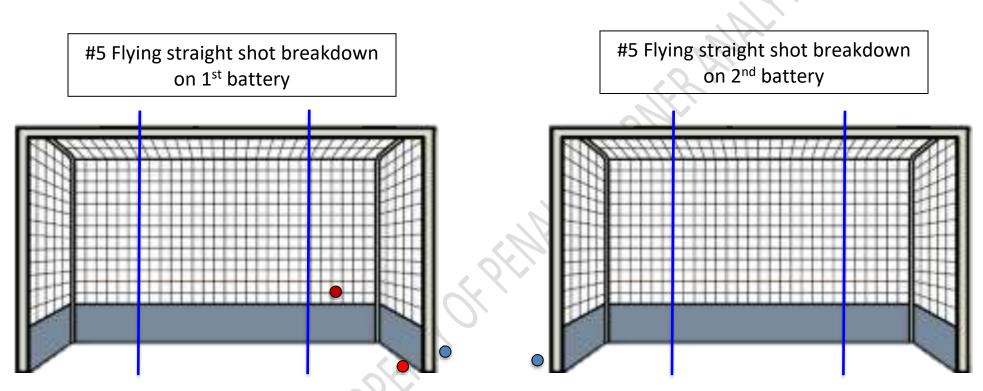
 $\bigcirc$ 

DEFENSIVE PENALTY CORNER SCOUTING REPORT

#5 Flying straight shot breakdown







	1 st Battery			2 nd Battery			
	Left side	Center	Right side	Left side	Center	Right side	Total
Blocked	0	0	0	0	0	1	1
Out of goal	1	0	1	1	0	1	4
Not blocked but no goal	0	0	1	0	0	0	1
Goal	0	0	1	0	0	0	1
nitial shot block percentage	-%	-%	0%	-%	-%	100%	33.33%



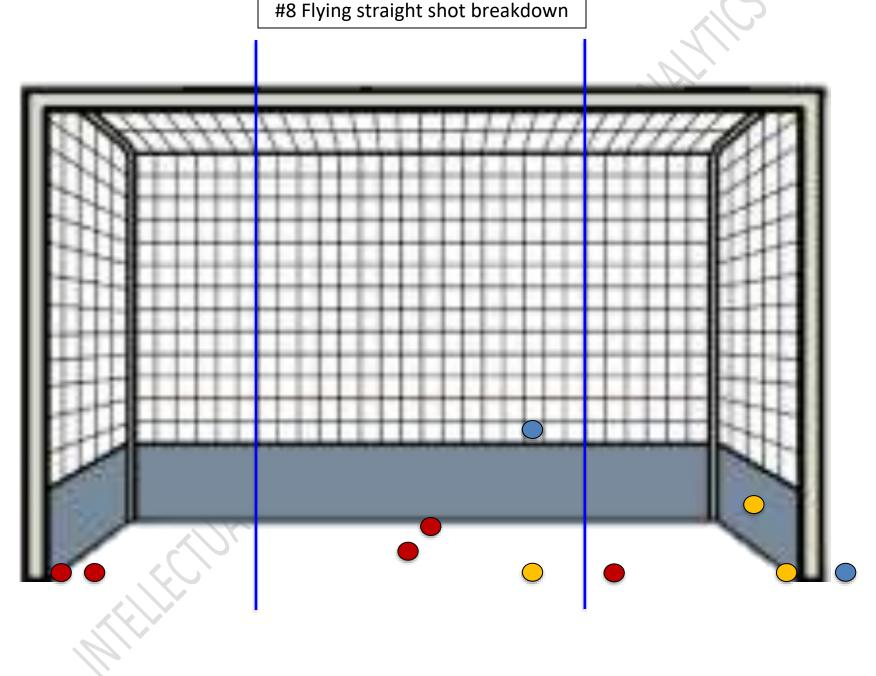
L	

### **Deflection plays** Straights Passing plays **Dribble plays** Maddie Johansson Blocked Passed fly Blocked Passed fly Passed fly Wide & High Blocked Blocked Passed fly 5 2 3 3 4 9 1 1 #8 Deflection Passing Straight Dribble Wide & High Blocked 20% 30% Blocked 43% Blocked 50%

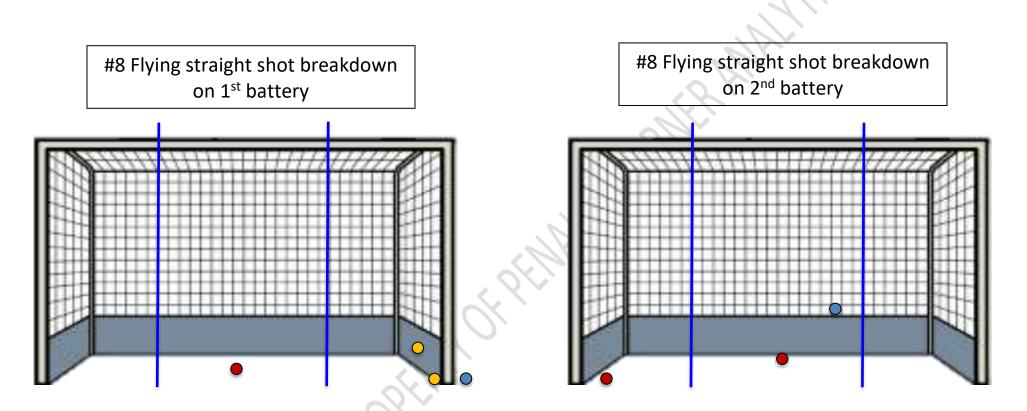


DEFENSIVE PENALTY CORNER SCOUTING REPORT

#8 Flying straight shot breakdown

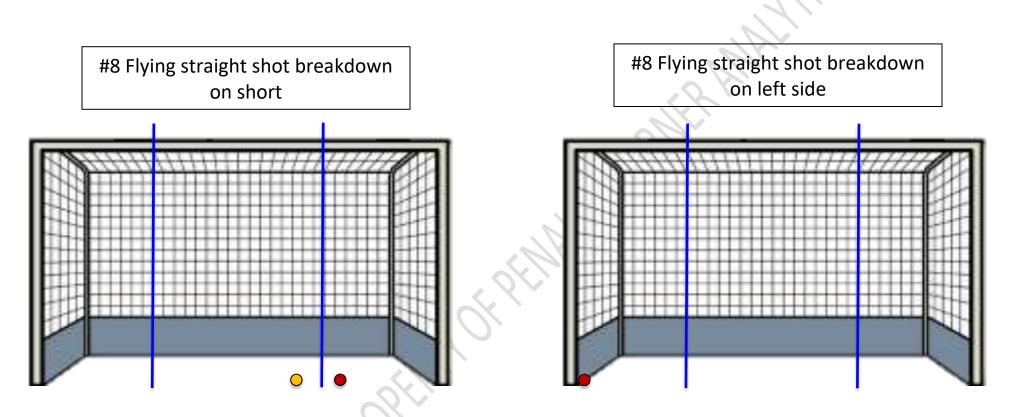






	1 st Battery			2 nd Battery			
	Left side	Center	Right side	Left side	Center	Right side	Total
Blocked	0	0	2	0	0	0	2
Out of goal	0	0	1	0	1	0	2
Not blocked but no goal	0	1	0	1	1	0	3
Goal	0	0	0	0	0	0	0
nitial shot block percentage	-%	0%	100%	0%	0%	-%	40%





	Short			Left side			
	Left side	Center	Right side	Left side	Center	Right side	Total
Blocked	0	1	0	0	0	0	1
Out of goal	0	0	0	0	0	0	0
Not blocked but no goal	0	0	1	1	0	0	2
Goal	0	0	0	0	0	0	0
Initial shot block percentage	-%	100%	0%	0%	-%	-%	33.33%



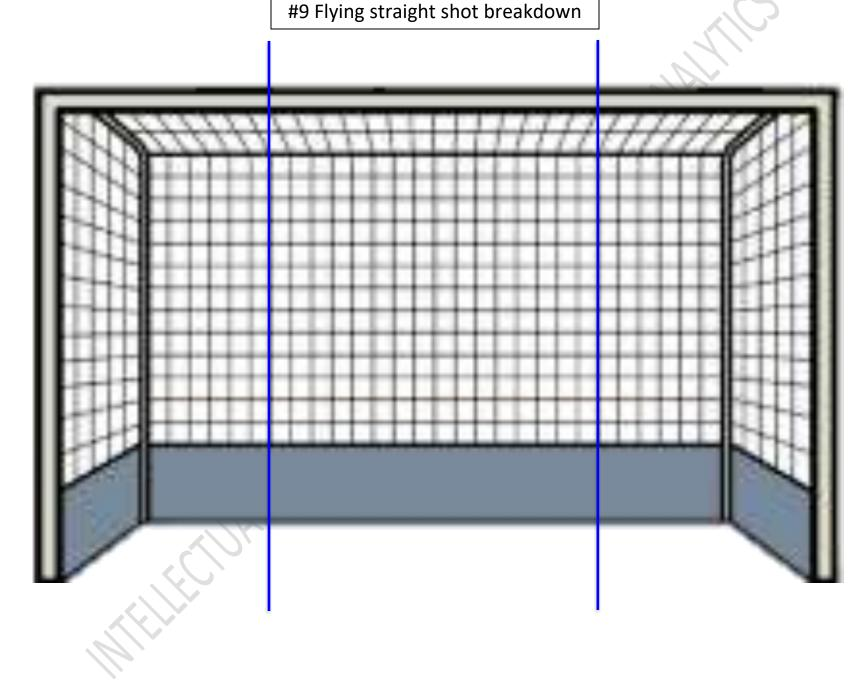
### 

Claire Jackman		Straights	;	Deflect	tion plays	Passii	Passing plays Di		ibble plays	
ickinan	Blocked	Passed fly	Wide & High	Blocked	Passed fly	Blocked	Passed fly	Blocked	Passed fly	
	0	0	1	0	1	0	0	0	0	
			Straight Wide & High 100%	OF PE	Deflect Passed fly 100%		1			
	ALC-								3	

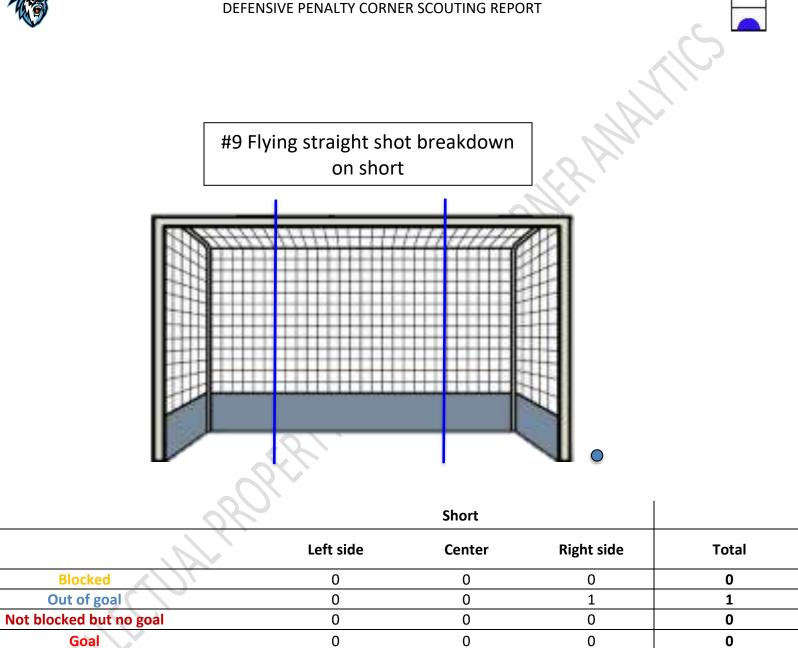


DEFENSIVE PENALTY CORNER SCOUTING REPORT

#9 Flying straight shot breakdown







-%

-%

-%

-%



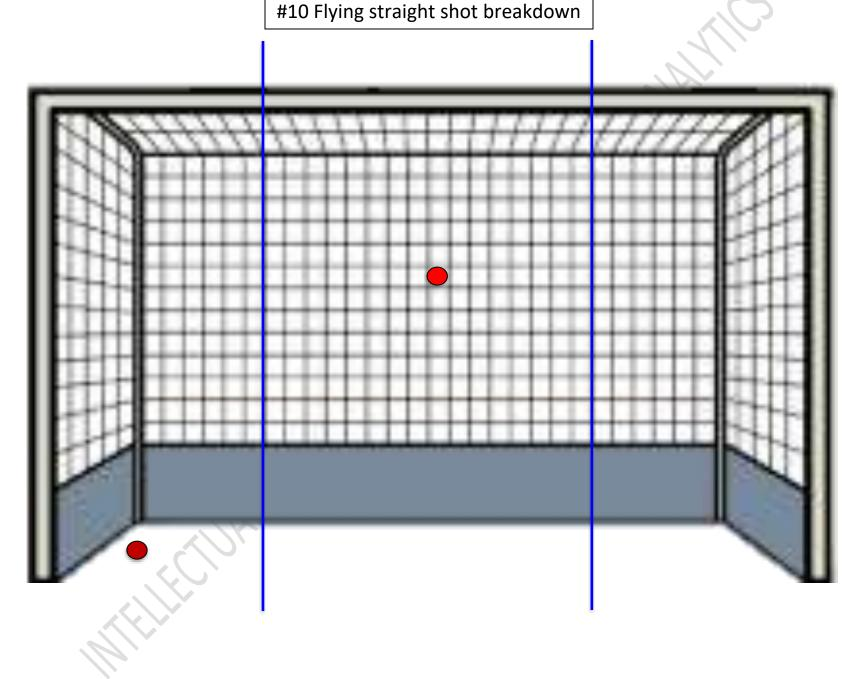
### 

Natalia Daluar	Straights		raights Deflection plays		Passi	ng plays	Dribb	ole plays	
Natalie Bolton	Blocked	Passed fly	Wide & High	Blocked	Passed fly	Blocked	Passed fly	Blocked	Passed fly
#10	0	2	0	0	0	0	1	0	0
			Straight	L 9F	Passir	ng			
			Passed fly 100%		Passed fly 100%				4

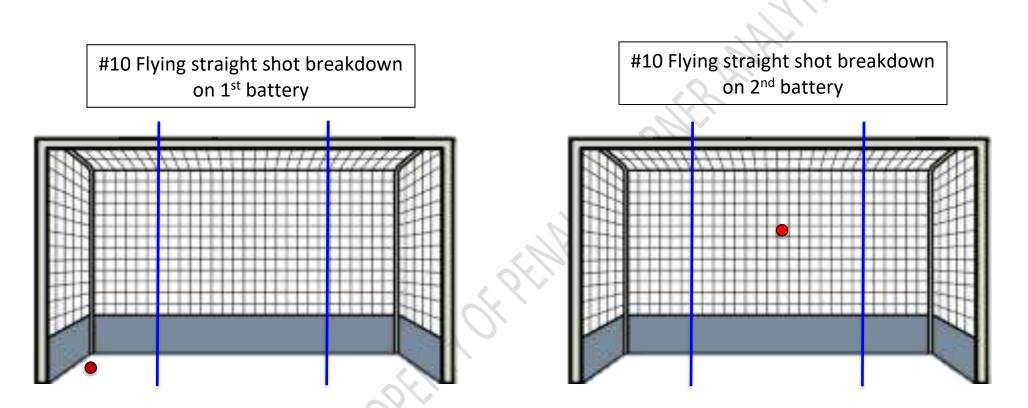


DEFENSIVE PENALTY CORNER SCOUTING REPORT

#10 Flying straight shot breakdown







	6	1 st Battery		2 nd Battery			
	Left side	Center	Right side	Left side	Center	Right side	Total
Blocked	0	0	0	0	0	0	0
Out of goal	0	0	0	0	0	0	0
Not blocked but no goal	1	0	0	0	0	0	1
Goal	0	0	0	0	1	0	1
nitial shot block percentage	0%	-%	-%	-%	0%	-%	0%

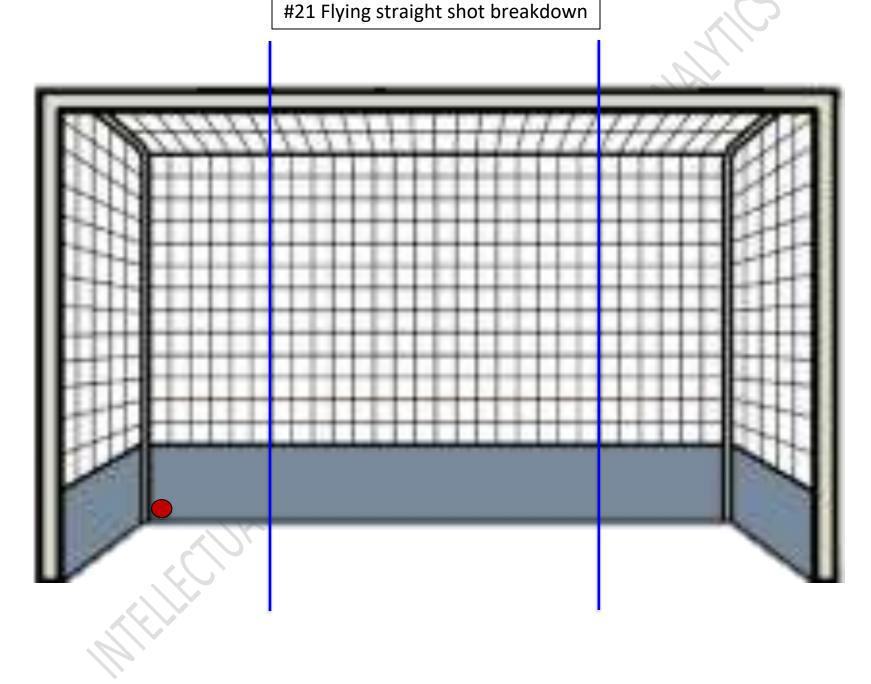


### **Deflection plays** Dribble plays Straights Passing plays Mackenzie Hurts Blocked Passed fly Wide & High Passed fly Blocked Passed fly Blocked Passed fly Blocked 0 0 2 0 0 0 1 1 #21 Straight Deflection Passing

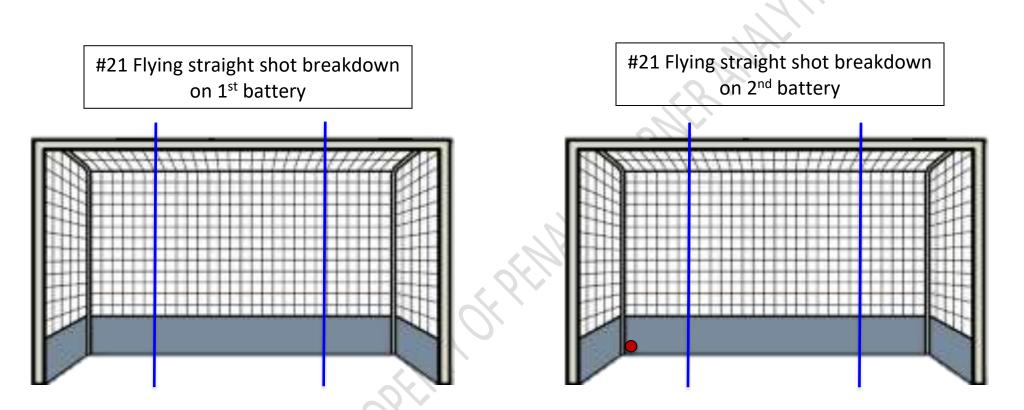


DEFENSIVE PENALTY CORNER SCOUTING REPORT

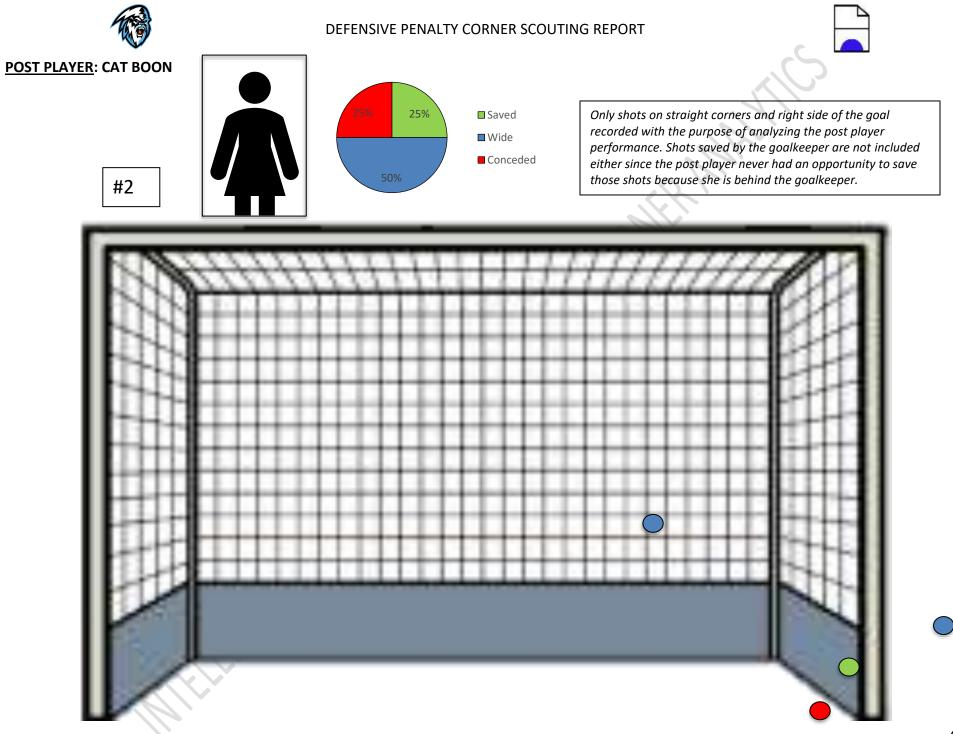
#21 Flying straight shot breakdown

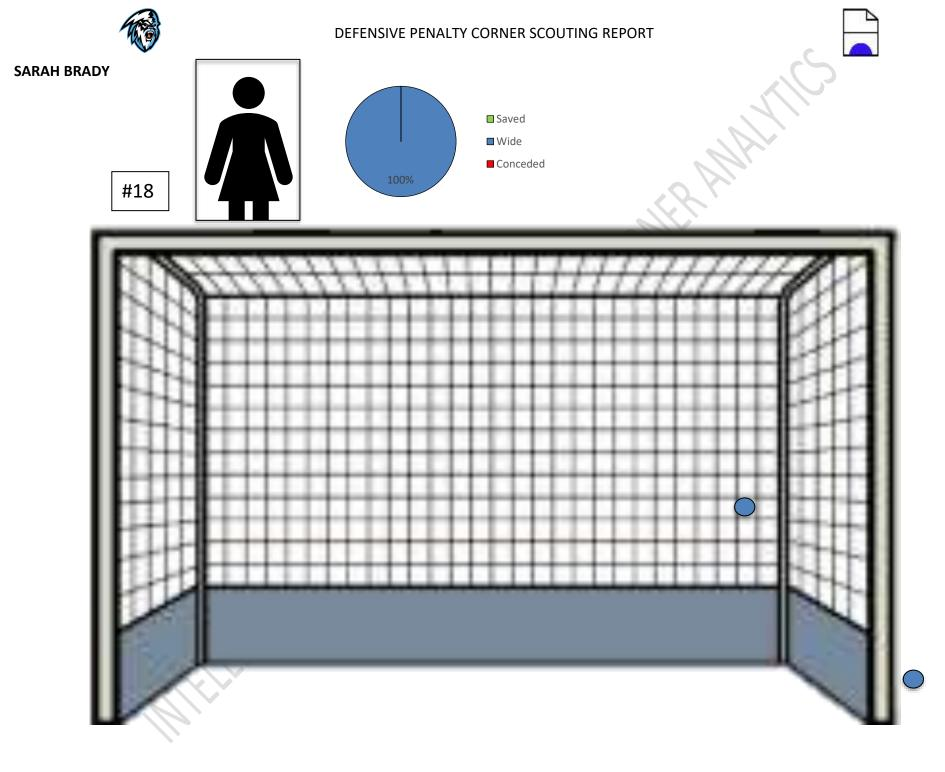




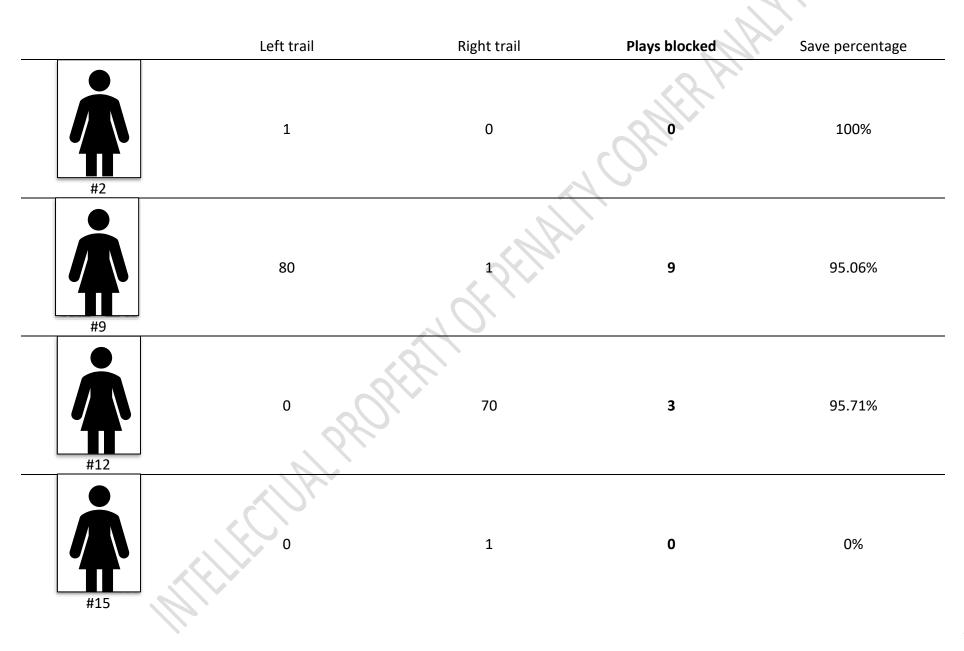


1 st Battery			2 nd Battery			
Left side	Center	Right side	Left side	Center	Right side	Total
0	0	0	0	0	0	0
0	0	0	0	0	0	0
0	0	0	1	0	0	1
0	0	0	0	0	0	0
-%	-%	-%	0%	-%	-%	0%
	0 0 0 0	0 0 0 0 0 0 0 0 0 0	0 0 0   0 0 0   0 0 0   0 0 0   0 0 0   0 0 0	0 0 0 0   0 0 0 0 0   0 0 0 0 1   0 0 0 0 0	0 0 0 0 0 0 0 0 0 0 0 0 0 0 0 0 0 0 0 0 0 0 0 0 0 0 0 0 0 0 0 0 0 0 0 0 0 0 0 0 0 0 0 0 0 0 0 0 0 0 0 0 0 0 0 0 0 0 0 0 0 0 0 0 0 0 0 0 0 0 0 0 0 0 0 0 0 0 0 0 0 0 0 0 0 0 0 0 0 0 0 0 0 0 0 0 0 0 0 0 0 0 0 0 0 0 0	0 0 0 0 0 0 0 0 0 0 0 0 0 0 0 0 0 0 0 0 0 0 0 0 0 0 0 0 0 0 0 0 0 0 0 0 0 0 0 0 0 0 0 0 0 0 0 0 0 0 0 0 0 0 0 0 0 0 0 0 0 0 0 0 0 0 0 0 0 0 0 0 0 0 0 0 0 0 0 0 0 0 0 0 0 0 0 0 0 0 0 0 0 0 0 0 0 0 0 0 0 0 0 0 0 0 0



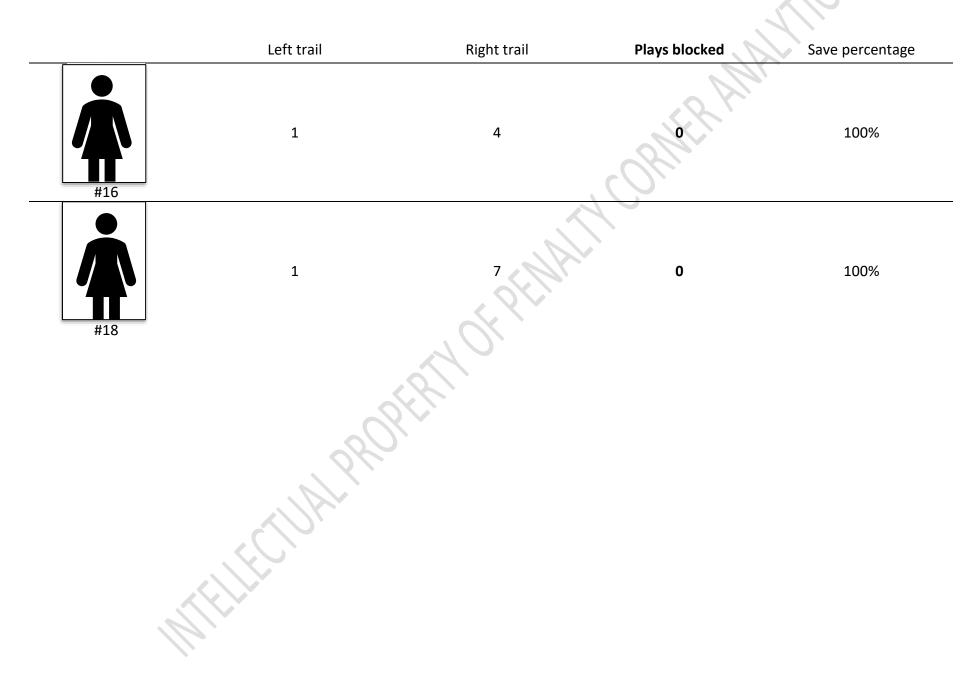






49







DEFENSIVE PENALTY CORNER SCOUTING REPORT

## TAKEAWAYS & SUGGESTIONS -----





The Yetis have used multiple defenses through the season, although the most common and expected one is a standard 3-1 defense, used in 79.51% of corners faced. This system is very much characterized by how their trails approach and move on each corner, which we will run through in the coming pages. Before that, this is more than likely the best DPC unit in the country, with a 95.18% save rate. Therefore, it is key the attention to details.





Yetis' trails are very reactive, meaning that their approach every time seems to be based on how the offensive players move and what spaces they fill (they basically read the plays). Due to this, we have seen a wide variety of 3-1 variations: **3-1 wide** (trails taking the outside channels), **3-1 unbalanced** (right trail slightly lower than right one), **3-1**. (right trail taking the inserter), **3-1 tight** (trails on the inside channel blocking potential tippers), **3-1 low block** (both trails playing deep), etc. This approach has been one of the reasons for their great success, but at the same time, makes it possible to manipulate them based on what we want to execute. Only the **3-1L** defense seemed to be an actual call, reason why it was separated as a different defensive system in the "Corner analysis" section.

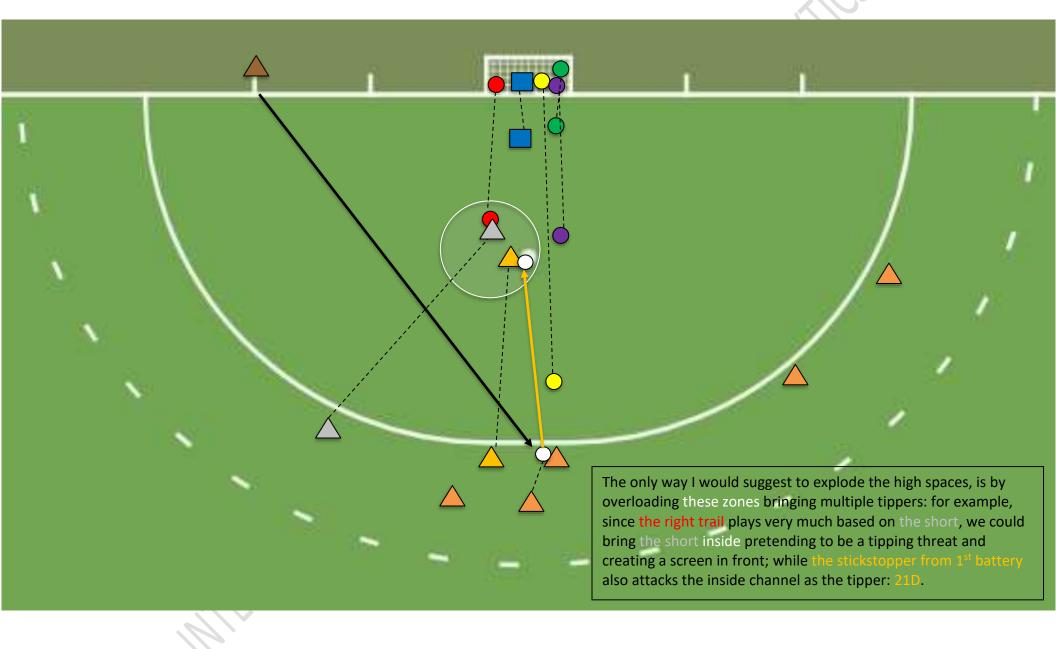














46.66%



Continuing with the right trail trends, if the short remains at top of the circle, she tends to stay low (sometimes even playing a 3-1L). On the other hand, if the short goes inside, she reacts and sprints to block this option (as shown on previous page). This is very well seen on the videos attached. This can again be used to find good passing plays at the top of the circle. In fact, most teams have tried to take advantage of this tendency, which is reflected on the heat map of page 20, as 46.66% of the shots on goal in non-straight plays came from this top left side space. Exploding this area can bring some good scoring opportunities, although they have not conceded a single goal from this space.

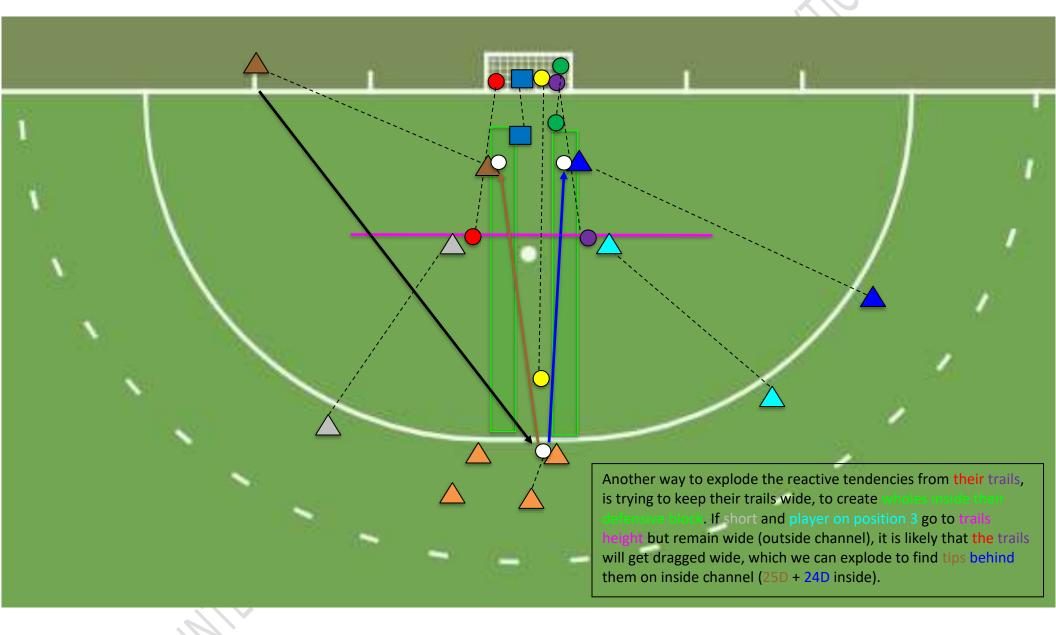




Another tendency from Yetis against passing plays, is that the fly usually chases most side passes, which does not allow them to keep constant pressure. At the same time, on the right side, since the left trail tends to jump, Yetis have found themselves sometimes with 2 players putting ball pressure. This was well exploded by some teams (especially the Bills), finding great scoring opportunities on give & go plays: 121. Would highly suggest this option especially against fly #3.

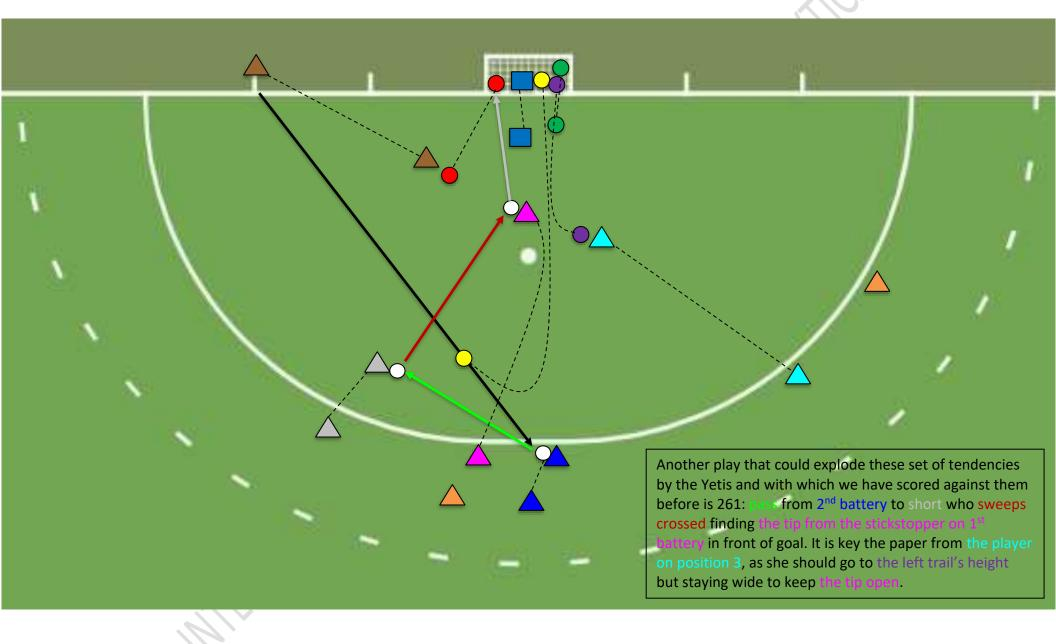






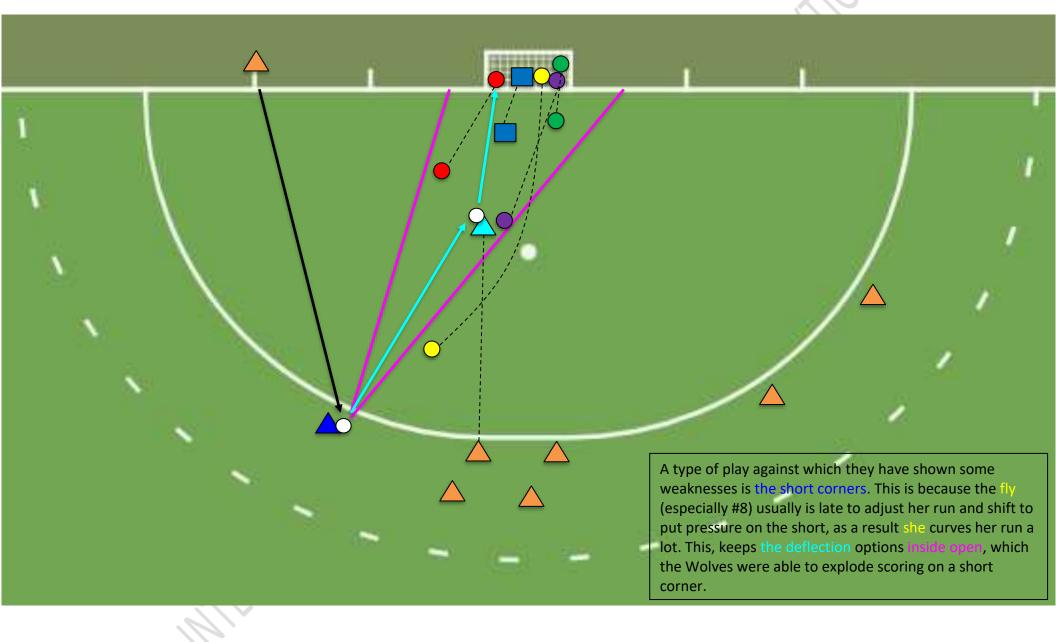






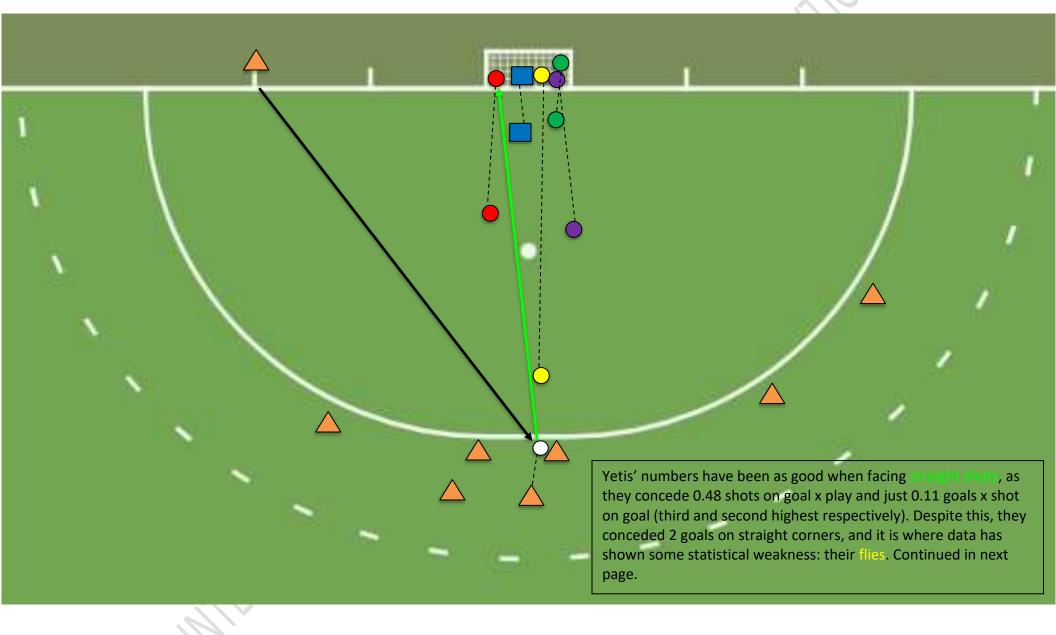














100%

33.33%



Yetis have used 6 different flies, although the main ones have been #3 and #8, so we will focus on these two. First, #8 has struggled facing straight shots, with just a 22.22% blocking rate. Both her blocks were on the right side of the goal, where she reaches a 100% block rate when **shooting** from 2nd battery. On the other hand, when the shots to the right side come from 1st battery, she drops to 33.33%. Check pages 27-30. (we are focusing so much on the right side of the goal blocking because of goalkeeper performance that will be shown later).



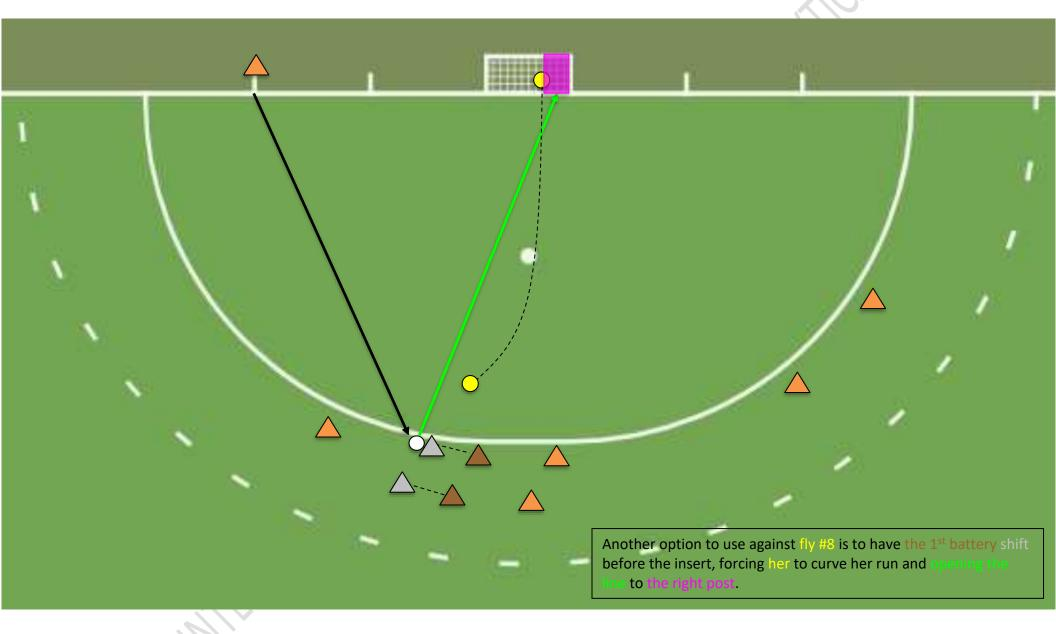
100%



On the other hand, #8 has had a better performance with a 37.50% block rate (40% on shots coming from batteries). She has kept a 100% block rate on the right side from these positions, having faced them only from 1st battery (no shots to right side faced from 2nd battery). Based on this, we would suggest that the straight shot call is based on the fly playing: from 2nd battery to right side against #8 and from 1st battery to right side against #3. Check pages 34-37.





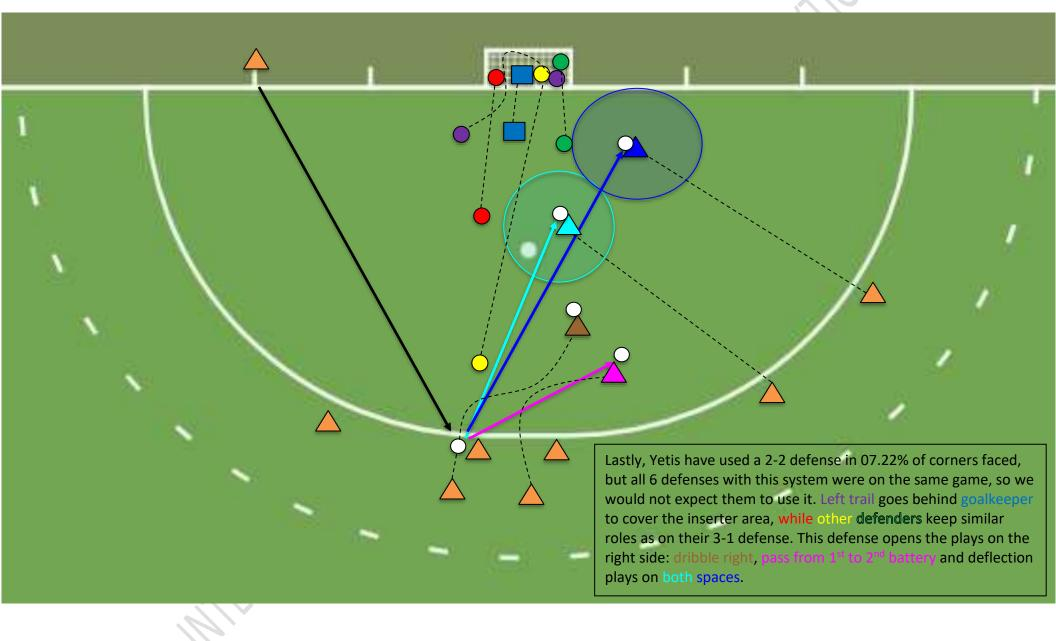




One the keys for Yetis' huge success facing straight plays is their starting goalkeeper #30. She has kept a 91.66% save rate on shots going to the left side and center of the goal, conceding just 1 goal that was previously deflected by the fly (she goes down on hits). On the other hand, she drops to 60% save rate on the right side (1 goal conceded). This is why we have focused so much on finding the best setup to aim for the right side of the goal. This has been reflected on the final save rates on each side: 100% save rate on left side of the goal and 93.75% on right side. Check page 24-26 for full details on #30.











PLA	Y CALL SUGGESTIONS				
	Non-straights				
25 on outside channel (short going in with right trail to d	rag her inside)				
261 (player on position 3 going in but staying wide to dro	ng left trail wide, opening space for stickstopper on 1 st battery)				
25D on inside channel (short going in but staying wide to	o drag right trail wide)				
121 (short staying at top of the circle to keep right trail d	leep)				
24D on outside channel (player on position 3 going in wit	th left trail to drag her inside)				
21D (short going in with right trail faking a tip + stickstop	oper on 1 st battery attacking same space higher)				
24D on inside channel (player on position 3 going in but s	staying wide to drag left trail wide)				
- 62D					
15 on outside channel (short going in with right trail to d	lrag her inside)				
26					
94	Straights				
With #3 as fly	Without #3 as fly				
1Hit (to right sided of the goal)	- 2Hit (to right side of the goal)				
- 1Drag (to right side of the goal) - 2Sweep (to right side of the goal)					
1Sweep (to right side of the goal)	- 2Drag (to right side of the goal)				
	- 1Hit with battery shift (to right side of the goal)				
	- 1Drag with battery shift (to right side of the goal)				

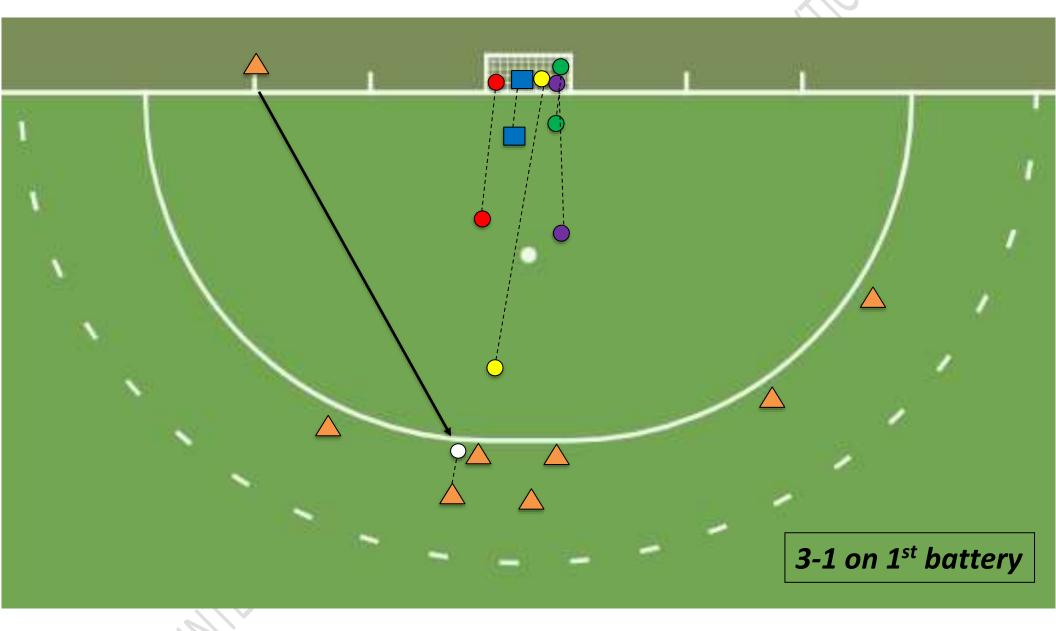


# PLAY BY PLAY LAY BY



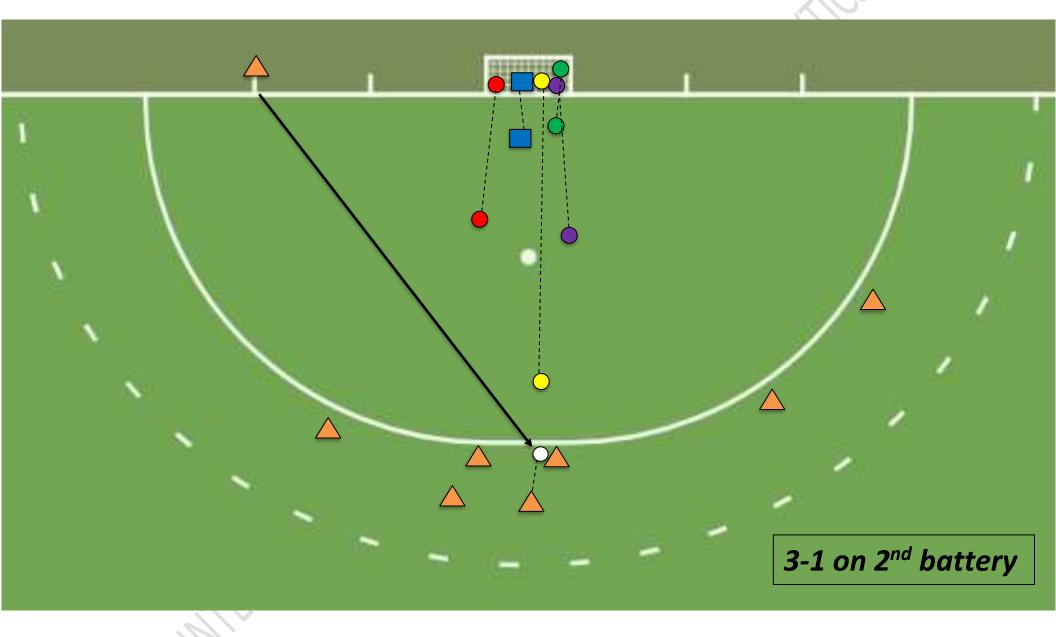
3-1 DEFENSE





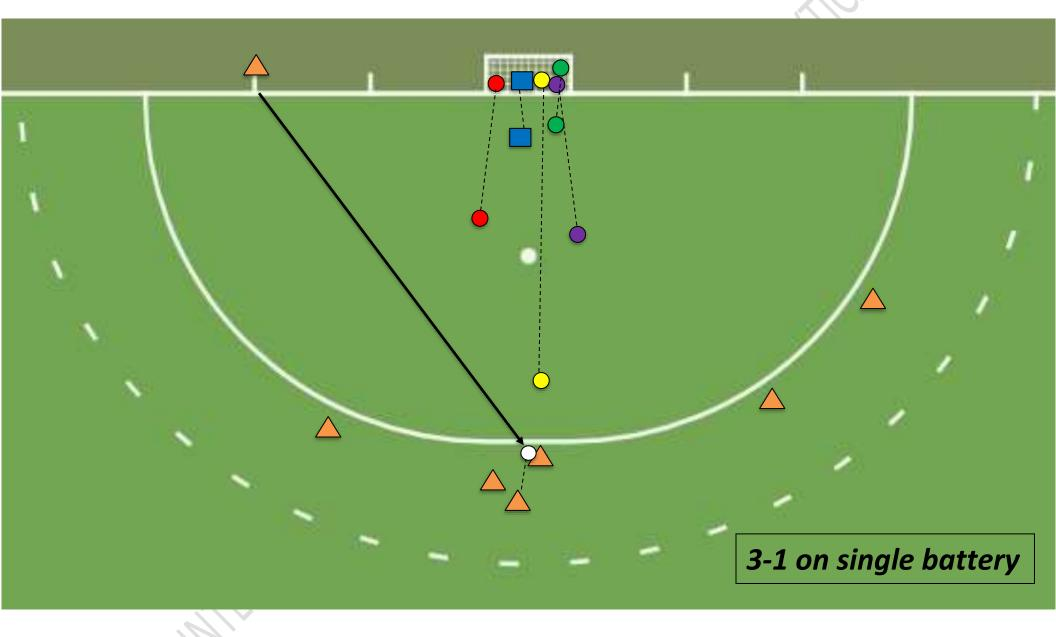






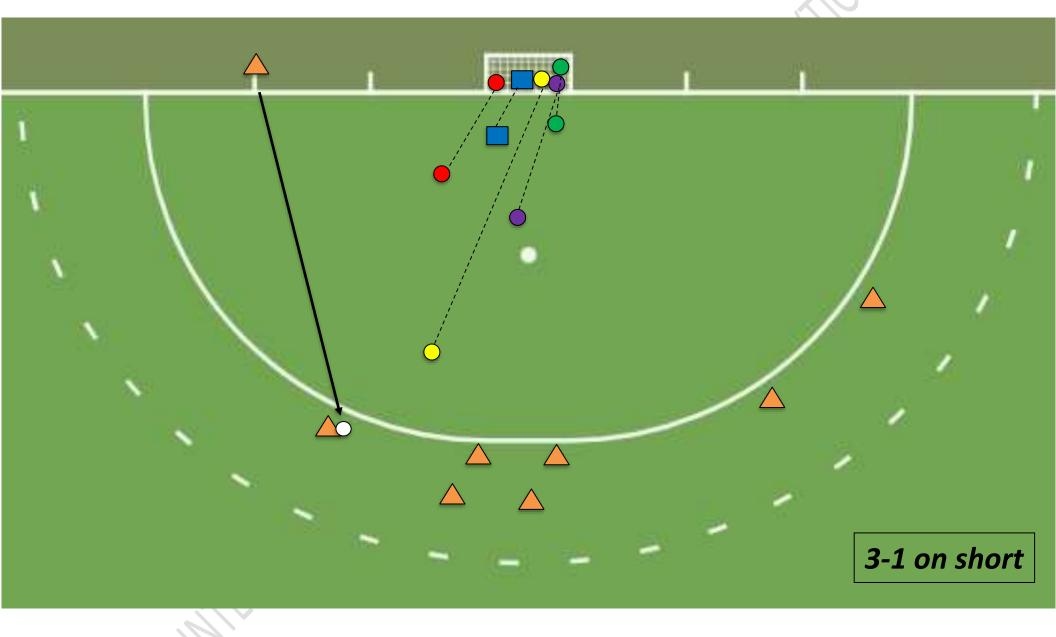






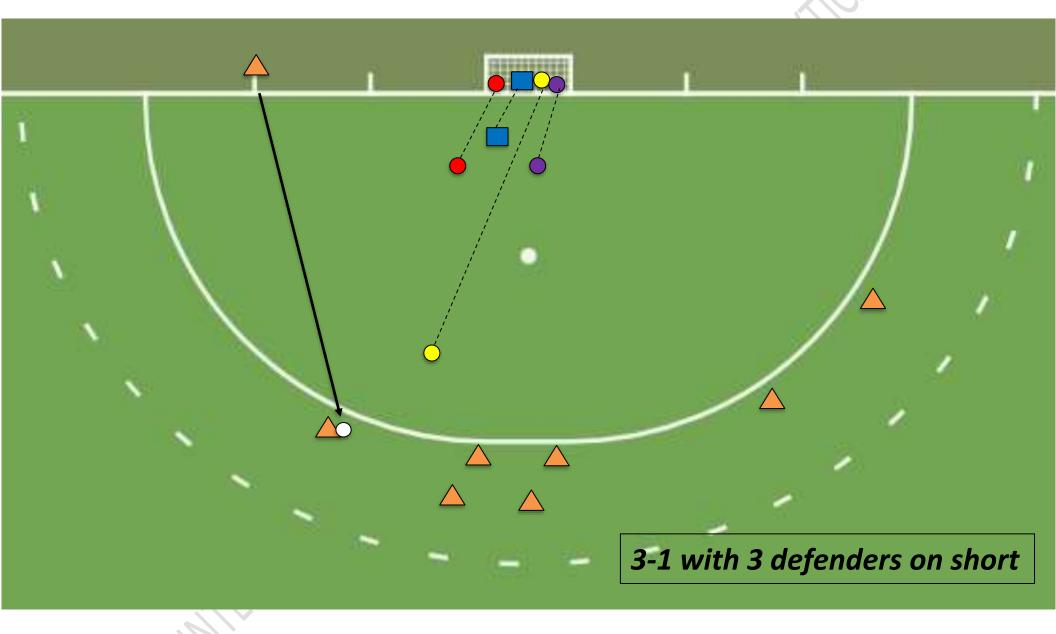










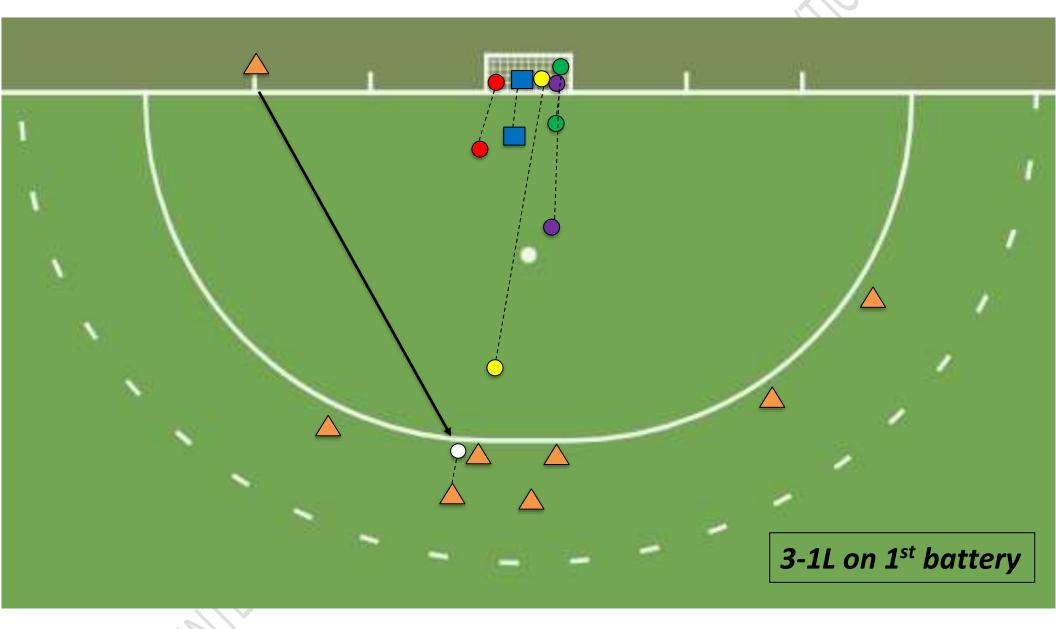




3-1L DEFENSE

DEFENSIVE PENALTY CORNER SCOUTING REPORT





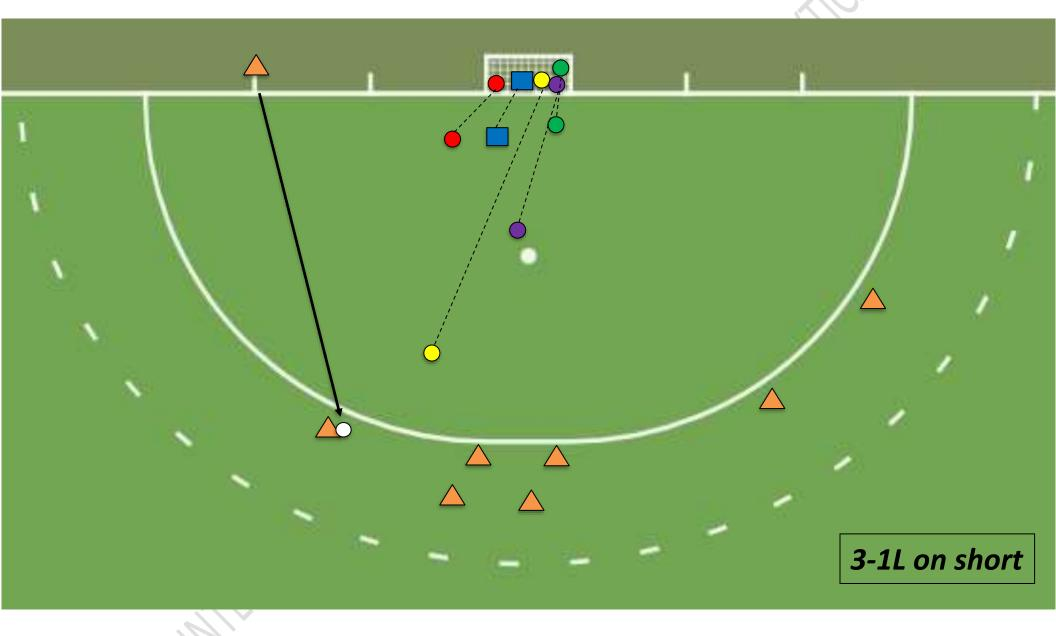










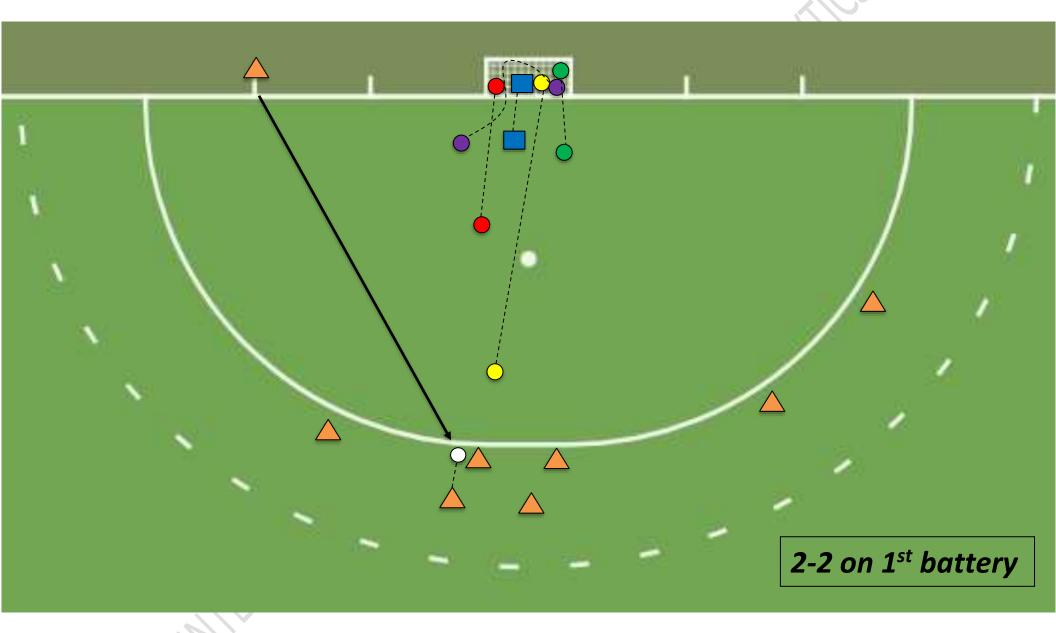




2-2 DEFENSE

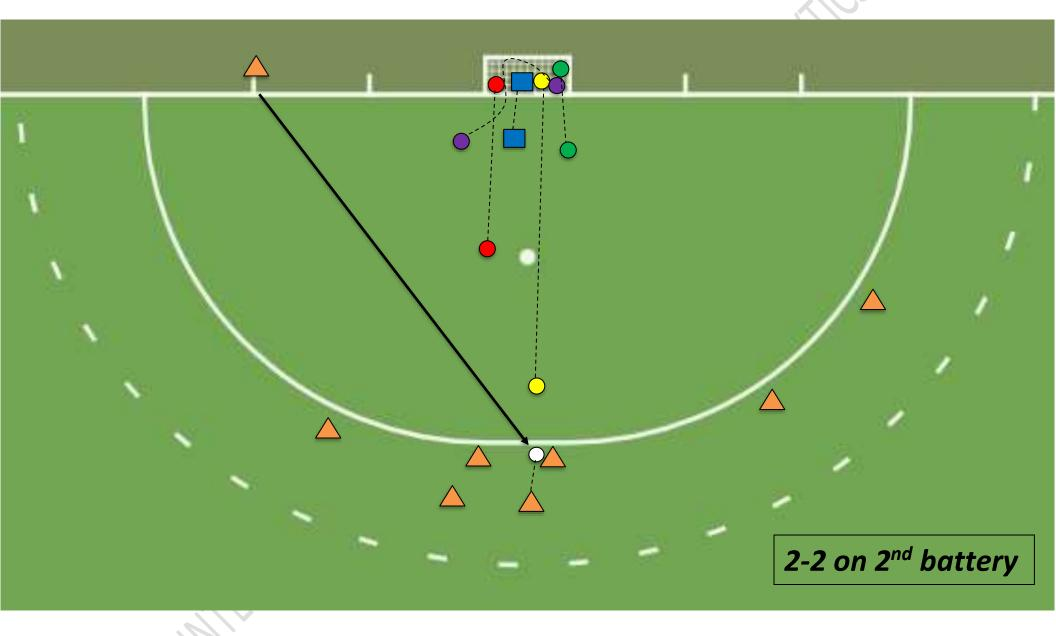
DEFENSIVE PENALTY CORNER SCOUTING REPORT













4-0 DEFENSE



